INVESTING IN OUR PLANET A JOURNEY TOWARDS A BETTER WORLD







We are only some, but we work as one.

We cannot do everything, but we can still do a lot.

And we will not let what we cannot do interfere with what we can do.

Paraphrasing Edward Everett Hale

01	INTRODUCTION	04
	Message from Our CEO	0.5
	2022 in Numbers	05
	About this Report	07
02	QUADRANTE AT A GLANCE	08
	Who We Are	09
	How We Evolved	10
	What is Our Perspective	11
	What We Do	12
	What We Provide	13
	Where We Are	14
03	SUSTAINABILITY AT QUADRANTE	15
	Progressing Sustainability at QUADRANTE	16
	Our Sustainability Commitment	17
	Progress on Our Sustainability Goals	18
	Our Approach to Sustainability	19
	Governing Our Sustainability Approach	22
	Detailing Our Focus on Sustainability	23
	Our Sustainability Policy	24
04	OUR PROJECTS' PERFORMANCE	25
	Sustainability in Our Projects	26
	Evolving Our Design Methodology	27
	Taking Action for Sustainable Outcomes	33
	Our Projects in 2022	36
05	OUR OPERATIONAL PERFORMANCE	43
	Sustainability in Our Operations	
	Ecological Legacy	44
	Talent Centric Vision	51
	Economic Prosperity	
	Digital Evolution	57 58
	Corporate Stewardship	59
	corporate stewardship	55
06	SUBSEQUENT DEVELOPMENTS	62
07	ATTACHMENTS	65



MESSAGE FROM OUR CEO

We are engineering a more sustainable and resilient world.

At QUADRANTE, we engineer infrastructures intended to improve people's lives. Railroads allow people and goods to move swiftly and safely with a low carbon footprint. Airports are starting and ending points to fast and safe journeys, democratising the magic of travel. Solar and wind plants generate clean energy in developed countries and remote locations without available energy. Green H₂ plants will produce future carbon-free fuels. Water treatment, reuse, storage, and supply systems will make water available to an increasingly urban population. Hyperscale data centres will enable the widespread use of AI, liberating people from low-income jobs.

In our firm, we are engineering a more sustainable and resilient world, making part of the greatest challenge of our generation. As an engineering company, we understand the importance of making a positive impact on the world. That is why we have made it our mission to lead by example and to ensure that our business practices are sustainable and aligned with the United Nations' Sustainable Development Goals (UN SDGs).

I am pleased to report that in 2022, we achieved Scope 1 and 2 carbon neutrality, a significant milestone toward our goal of being a carbon-free company. Additionally, 80% of our revenues are now aligned with the SDGs, ensuring that our business practices are making a positive impact. We have also launched our Ecotool prototype, a tool that will allow our architects and engineers to design better and more sustainable infrastructures.

We have also achieved terrific growth with our global team growing from 235 to 321 employees, despite the highly competitive labour market, and we are still making progress on our gender balance both in our general headcount and in our leadership roles: 36% female and 64% male for both positions.

Nevertheless, we understand that there's much left to be achieved and are committed to continuing our sustainability efforts for the years to come. This report manifests our effort and dedication, hoping to inspire you to join us in creating a more sustainable future.



QUADRANTE AT A GLANCE

2022 IN NUMBERS

TALENT-CENTRIC VISION



Employees

37% growth compared to 2021



Gender Distribution



Average Age

SUSTAINABILITY GOVERNANCE







Corporate Management Team

Average Age

ENVIRONMENTAL LEGACY

6.97 GJ/employee.year

Energy Intensity

5.06 m³/employee.year

Water Intensity

2.29 tCO2e/employee.year

Carbon Intensity

100%

Offset of Scopes 1 and 2 Emissions **ECONOMIC PROSPERITY**

€27.79M

Sales and Services Rendered

€26.14M

Distributed Value (By Employees, Third Parties and State)

PROJECT PERFORMANCE

545

Projects Developed

80%

Gross Revenues Contributing To Core SDGs

ABOUT THIS REPORT

As an environmentally and socioeconomically conscious Group, we intend to develop a sustainable business practice, following the highest ethical, moral, and professional standards. Following the goals of our Sustainability Commitment, we defined 2021 as the starting point for our Sustainability Reporting and committed to communicating the evolution of our performance annually.

In this context, this report follows through on communicating the progress on the goals of our Sustainability Commitment and the evolution of our operations and projects' sustainability performance. This document aims to provide a comprehensive overview of the environmental, social, and governance issues we approached and the design and consulting activities we developed in 2022.

We have prepared this report with reference to the GRI Standards (Global Reporting Initiative Standards). The disclosed information encompasses all the companies within the QUADRANTE Group, commercially recognised as QUADRANTE, as detailed on page 9, unless otherwise indicated. The intended audience for this report includes our esteemed clients, dedicated employees, valued partners, and suppliers, as well as the communities impacted by the projects we undertake.

For this report, we have built upon last year's consultation of internal and external stakeholders, namely QUADRANTE Group's managers and employees, as well as clients, partners and suppliers of goods and services, to strengthen our material analysis, and review our focus on sustainability, as well as related strategy, objectives and priorities.

We publish this report with the general approval of our CEO and our Head of Environment & Sustainability (QUADRANTE Group's general sustainability sponsor). This Report is the result of an internal effort to compile and disclose factual data, in an integrated and transparent manner, according to our best knowledge of the information available at the time.

This Sustainability Report has undergone rigorous internal quality checks to ensure accuracy and reliability. However, it should be noted that it has not been audited by an

external and independent entity. As stated in our first Sustainability Report (2021), our intention is to progress towards obtaining an audited and certified report by an independent third party in the future. In line with this commitment, we have expanded the scope and depth of the disclosed information, continuously striving to enhance our reporting standards and provide a more comprehensive view of our sustainability efforts.



QUADRANTE AT A GLANCE SUSTAINABILITY AT QUADRANTE

OUR PROJECTS' PERFORMANCE

OUR OPERATIONAL PERFORMANCE



WHO WE ARE

At QUADRANTE, we take responsibility for our role as a multidisciplinary collective of Engineering, Architecture, Environmental and Sustainability design and consulting companies, dedicated to exceeding expectations and delivering exceptional results to our clients and societies.

We form strong partnerships with our clients to Create and Build Sustainable, Responsible and Long-Lasting Infrastructures that contribute to a better world. Our focus on designing optimal solutions for a carbon-neutral and resilient future drives our commitment to environmental stewardship and positive societal impact.

Our value proposition revolves around providing high-value services in each of our areas of expertise for the development of multidisciplinary projects worldwide, in which flexibility, adaptability, reliability, efficiency and sustainability are essential for success.



Companies comprising the QUADRANTE Group in 2022

INTRODUCTION QUADRANTE AT A GLANCE SUSTAINABILITY AT QUADRANTE OUR PROJECTS' PERFORMANCE OUR OPERATIONAL PERFORMANCE SUBSEQUENT DEVELOPMENTS ATTACHMENTS

HOW WE EVOLVED

Founded in Portugal in 1998, QUADRANTE has evolved from a Portuguese SME into a Multinational Group of Engineering, Architecture, Environment, and Sustainability Design and Consulting Companies.

Nowadays, our operations extend across three continents, encompassing diverse geographies. Our strategic focus is particularly prominent in the European, African, and Latin American markets. Across the globe, we have gathered a team of 321 highly qualified and motivated employees who operate within a network of 13 strategically positioned offices.



Nuno Pais Costa and Nuno Batista Martins, who were later joined by Engineer Tiago Pais Costa.

that emerged as a prominent leader in water resource planning and management, environmental studies, urban infrastructure, hydroelectric projects, agricultural hydraulics, pollution control, and environmental protection.

Acquisition of Ecoprogresso, the first Portuguese company to specialise in carbon management and climate change.

founded in 1997, with a strong reputation and proven track record in the development and management of largescale, multidisciplinary projects in the field of transport routes.

Supervision. Repositioning of Ecoprogresso, covering new Environmental, Sustainability, Climate Change and Resource Management consulting services.

First Sustainability Report

QUADRANTE's 25th

Acquisition of AMBCONSULT, a Brazilian company specialising in environmental studies and projects in the fields of waste and pollution management, in addition to environmental and geotechnical monitoring.

INTRODUCTION QUADRANTE AT A GLANCE SUSTAINABILITY AT QUADRANTE OUR PROJECTS' PERFORMANCE OUR OPERATIONAL PERFORMANCE SUBSEQUENT DEVELOPMENTS ATTACHMENTS

WHAT IS OUR PERSPECTIVE

As a global provider of Engineering, Architecture, Environmental, and Sustainability services, we have evolved with the ultimate goal of becoming a reference in our sector.

We are wholeheartedly committed to delivering exceptional service to our clients and societies, consistently creating value through our professional and diligent approach. Our dedication extends to adhering to the strictest ethical principles and delivering state-of-the-art technical approaches to complex problems. We further intend to strengthen our position by enhancing our ability to continuously attract and retain exceptional employees, giving them unique development opportunities while promoting innovation within our Industry.

OUR PURPOSE

•

We are committed to partnering with our clients to Create and Build Sustainable, Responsible and Lasting Infrastructure for a better world.

OUR VALUES

•

Integrity
Flexibility
Excellence

Respect

Collaboration

Determination

e High Standards

OUR MISSION

 \blacksquare

Our mission focuses on creating value for our clients through optimised solutions, enabling our employees to reach greater heights, and maintaining our group's economic and environmental sustainability.

DESIGNING . DELIVERING .
ADDING VALUE

OUR PRINCIPLES

 \blacksquare

Act in an ethically flawless and independent way.

Approach our work from our client's perspective.

Guide our performance by accuracy, quality, analytical capacity and flexibility.

Support our employees' career development and training.

Promote sustainable pathways for environmental, economic and social development.

OUR CORE SDGs

 \blacksquare

AND SANITATION













13 CLIMAT



WHAT WE DO

We develop a comprehensive range of consulting and design services in Engineering, Architecture, Environment and Sustainability. Our portfolio encompasses distinct Business Units, which include Special Projects, Transport Infrastructure, Energy and Industry, Buildings and Urban Development, Waste and Water Utilities, Environment, and Construction Management and Supervision.

We further focus our work, and respective consulting and design services, on the following project typologies, within each of our Business Units:

SPECIAL PROJECTS

 $\mathsf{Airports} \cdot \mathsf{Healthcare} \cdot \mathsf{Special} \ \mathsf{Buildings} \cdot \mathsf{Mining} \cdot \mathsf{Waste} \cdot \mathsf{Ports}$

TRANSPORT INFRASTRUCTURE

Roads and Highways \cdot Railways \cdot Metros \cdot Bridges \cdot Tunnels

♦ ENERGY AND INDUSTRY

Energy Production, Transmission and Distribution Infrastructure \cdot Oil and Gas Infrastructure and Plants \cdot Industrial Facilities \cdot Factories

BUILDINGS AND URBAN DEVELOPMENT

Residential Units · Offices · Shopping Centres · Retail · Hospitality · Real Estate

WASTE AND WATER UTILITIES

Urban Hydraulics · Hydropower · Irrigation and Drainage · Water Resources · Waste and Wastewater

ENVIRONMENT

INTRODUCTION

Land Use Planning · Capital Project Support · Risk Assessment · Environmental Management · Operational Performance · Corporate Sustainability and ESG · Sustainability, Resource Efficiency and Climate Change

♦ CONSTRUCTION MANAGEMENT AND SUPERVISION

 $\label{eq:management} \begin{tabular}{ll} Management and Supervision & Procurement & Information Management & Health and Safety & Quality, Cost, Environmental, and Planning Control & Planning Control &$



WHAT WE PROVIDE

effective risk management across all our projects.

We provide our clients with specialised project planning, development, design and detailing services, along with expert consultation and advisory services. With a client-focused approach and a commitment to delivering tailored, efficient, and cutting-edge solutions to complex problems, we prioritise quality assurance and

Our dedicated team ensures timely project delivery and seamless execution while fostering collaborative partnerships and actively engaging stakeholders to deliver environmentally conscious solutions.

DISCIPLINES

Our extensive technical skills enable us to work across a broad spectrum of disciplines, in the QUADRANTE Group, encompassing diverse fields of knowledge within our industry sectors.

ARCHITECTURE HVAC

STRUCTURES FIRE SAFETY

SPECIAL STRUCTURES ROAD AND RAILWAY INFRASTRUCTURES

INDUSTRIAL STRUCTURES ROADS

GEOTECHNICS ENVIRONMENT AND SUSTAINABILITY

HYDRAULICS CONSTRUCTION MANAGEMENT & SUPERVISION

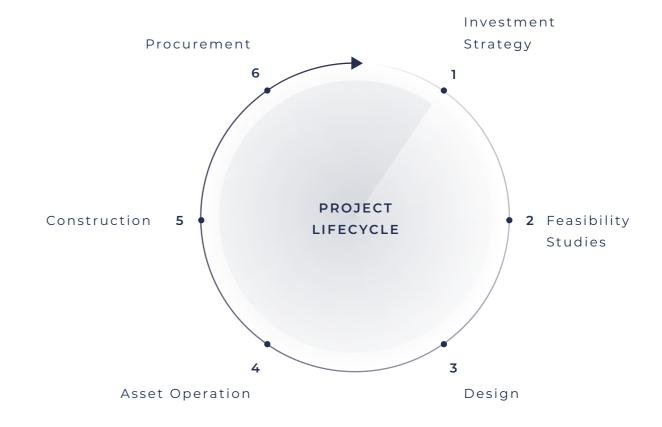
BUILDING HYDRAULICS

INTRODUCTION

ELECTRICAL INSTALLATIONS
HIGH VOLTAGE ELECTRICITY

PROJECT OR ASSET LIFECYCLE

Our services are delivered with agility and flexibility, encompassing every stage of the project development cycle or asset lifecycle.



WHERE WE ARE

OUR HEADQUARTERS

OPORTO

The QUADRANTE community comprises a team of 321 employees, working from 13 offices, developing projects in more than 35 countries spread over three continents (Europe, Africa and South America).

Our team specialises in designing customised solutions for highly complex and multidisciplinary projects on a global scale. We are committed to continuously improving and delivering more sustainable and locally integrated projects that meet the needs of our clients and contribute positively to local societies.



INTRODUCTION QUADRANTE AT A GLANCE



PROGRESSING SUSTAINABILITY AT QUADRANTE

In alignment with our 2021-25 Strategic Plan, we crafted a dedicated operational roadmap that intertwined the Sustainability, Digitalisation, and Talent themes, to progress a more comprehensive corporate sustainable development approach.

To detail our approach to Sustainability, we embarked on a comprehensive journey. We proposed defining our Sustainability Commitment as the first initiative of our roadmap, and the starting point for our journey towards delivering enhanced outcomes to our stakeholders and progressing towards a better world. Initially, we conducted a global assessment of industry benchmarks and best practices to curate a focused list of applicable sustainability initiatives. Delving deeper, we engaged with our internal stakeholders, tapping into their sustainability insights and perspectives. This dialogue helped us understand the nuanced intersection of sustainability with our business and led us to delineate our sustainability goals for the 2021-2025 period.

Guided by this foundation, we articulated our Commitment, encapsulating four central objectives: "Focusing on the UN SDGs," "Knowing and Acting on Our Carbon Footprint," "Designing for Sustainability," and "Transparency and Performance Reporting." These objectives were interwoven with our Digitalisation and Talent pillars, reflecting our commitment to expanding our horizons while maintaining unwavering environmental stewardship, fostering inclusive social harmony, driving innovation-led progress, and championing conscious economic growth.

Expanding on our (1) Sustainability Commitment, we defined four complementary initiatives to be outlined in our sustainability roadmap. These included (2) nurturing sustainability expertise, (3) devising an eco-design practice for sustainability, (4) shaping sustainability services, and (5) enhancing sustainability branding. Together, these five initiatives were identified as pivotal for the realisation of our 2021-2025 Strategic Plan and for achieving our aspiration to solidify our standing as a leading player in our industry. To further provide clarity and direction to our approach, we engaged in a comprehensive consultation with stakeholders to prioritise the key themes of our roadmap. Through a materiality analysis, we detailed our focus and forged our Sustainability Policy, a strategic blueprint that charts our course toward success.



OUR SUSTAINABILITY COMMITMENT

Continuous search for more sustainable, economically optimised, and technically advanced solutions

Focused on creating value in a sustainable way for our clients and society in general, we design the transition to increasingly more sustainable societies through our Sustainability Commitment:

FOCUSING ON THE UN SDGS

We will align our projects and portfolio with the United Nations (UN) Sustainable Development Goals (SDGs) objectives.

GOAL > We will increase the percentage of our revenues that support the UN SDGs until we reach 80% of related revenues by 2025.

KNOWING AND ACTING ON OUR CARBON FOOTPRINT

We will promote the mitigation and compensation of Greenhouse Gas Emissions (GHG) resulting from our current operations.

GOAL > We will achieve Carbon Neutrality starting in 2022 (in Scope 1 and 2) and enhance the adoption of good practices (in Scope 3).

3 DESIGNING FOR SUSTAINABILITY

We will develop a new toolkit to include sustainable development principles and improve the sustainability performance of our buildings and infrastructures.

We will apply an ecotool to our designs to help improve the sustaina-GOAL > bility performance of our projects.

TRANSPARENCY AND PERFORMANCE REPORTING

We will regularly monitor, review and communicate the sustainability performance of our operations and projects.

We will publish our Sustainability Report annually. GOAL >

INTRODUCTION QUADRANTE AT A GLANCE

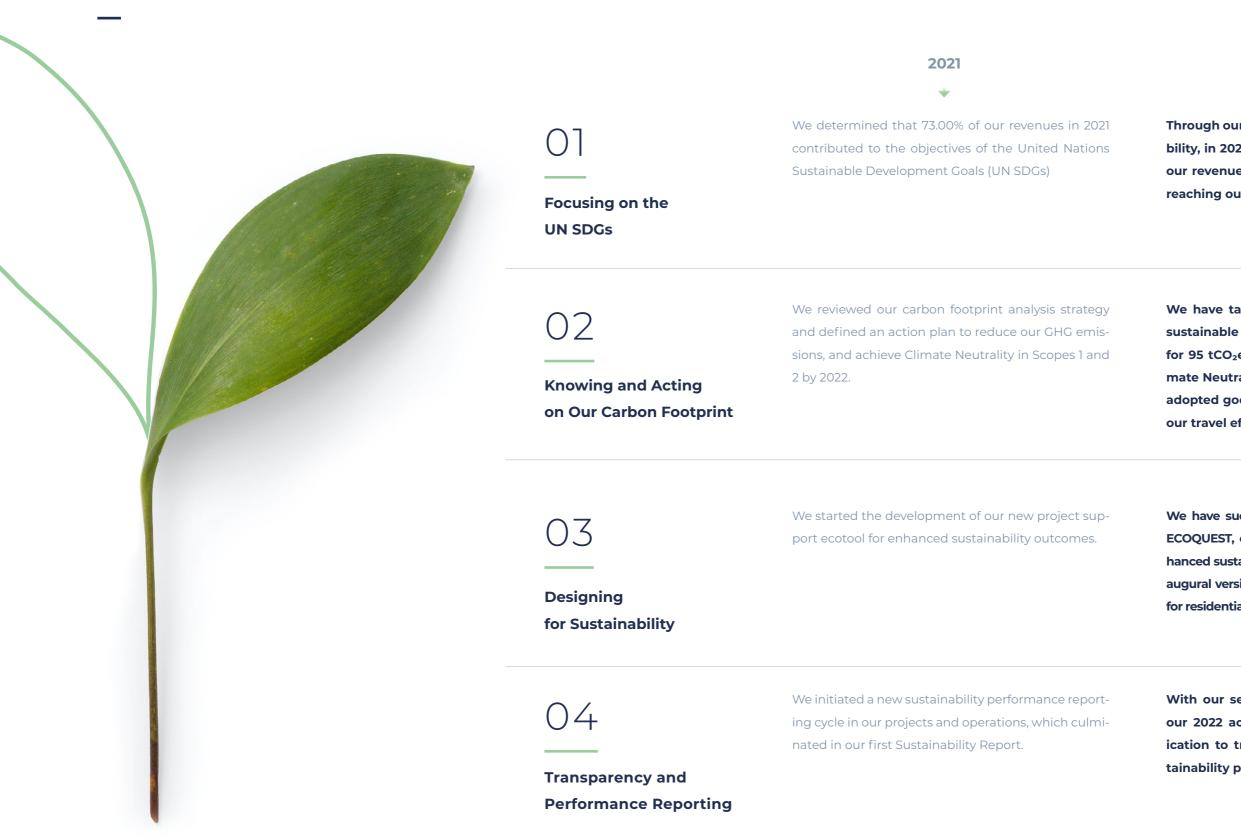
OUR PROJECTS' PERFORMANCE

OUR OPERATIONAL PERFORMANCE

SUBSEQUENT DEVELOPMENTS

ATTACHMENTS

PROGRESS ON OUR SUSTAINABILITY GOALS



2022

-

Through our unwavering commitment to sustainability, in 2022 we have successfully aligned 80% of our revenues with the objectives of the UN SDGs, reaching our targeted milestone for 2025.

We have taken essential strides towards a more sustainable future and successfully compensated for 95 tCO₂e of our GHG emissions, achieving Climate Neutrality in Scopes 1 and 2. He have further adopted good practices for Scope 3 and improved our travel efficiency by 13%.

We have successfully developed the first version of ECOQUEST, our new project support ecotool for enhanced sustainability outcomes. We introduced an inaugural version of ECOQUEST for BUILDINGS, tailored for residential typologies.

With our second Sustainability Report, we share our 2022 accomplishments, reaffirming our dedication to transparently communicating our sustainability performance on an annual basis.

INTRODUCTION QUADRANTE AT A GLANCE SUSTAINABILITY AT QUADRANTE OUR PROJECTS' PERFORMANCE OUR OPERATIONAL PERFORMANCE SUBSEQUENT DEVELOPMENTS ATTACHMENTS

OUR APPROACH TO SUSTAINABILITY

THE FOUNDATION OF OUR SUSTAINABILITY JOURNEY

Acknowledging the pivotal role our creations play in shaping societies and ecosystems worldwide, along with the impact of our operations on the planet, we've anchored sustainability as a fundamental principle and a guiding pursuit of our activities.

In 2021, a new evolution cycle began at QUADRANTE with the launch of our 2021-25 Strategic Plan. The Plan focuses on strengthening our corporate core while expanding our business horizons, strongly emphasising Sustainability, Digitalisation, and Talent. Expanding upon our established environmental, social, and governance practices, the Plan further underscores Sustainability as a cornerstone to strengthen our corporate stance. This approach fosters external distinction and enriches our internal procedures, targeting our projects and day-to-day operations.

The ethos of investing in our planet has always been at the heart of our convictions. Thus, by elevating the significance of Sustainability within our 2021-25 Strategic Plan and its broader implications for our operations, design, and consulting activities, we are committed to a transformation that radiates from within. This transformation aims to yield enhanced sustainability

outcomes, thus contributing to create a better world.

Adopting a talent-centric perspective ensures that Quadrante's future is secure as we nurture and enable our people to evolve into their best selves. We propose an added value experience to our employees in which they can build and contribute to something special, reflecting the opportunity to be part of a purpose-driven and globally impactful endeayour.

Concurrently, the prioritisation of digitalisation empowers us to streamline our processes, harness insights derived from data, and elevate our operational efficiency, granting us agility and effectiveness in attaining our objectives. By assimilating digital tools and technologies, we champion innovation and proactively adapt to evolving market trends. This approach enables us to maintain a leading position within our

industry, delivering inventive solutions to address the changing needs of our stakeholders.

Our dedication to Sustainability, Digitalisation, and Talent underscores Quadrante as a forward-looking and socially conscious organisation. This orientation resonates with like-minded stakeholders who share our values and aspirations for a world marked by Sustainability, integration, and technological advancement. Moreover, by nurturing Sustainability, Digitalisation, and Talent in our corporate strategy, we underline our resolve to expand our business horizons while maintaining steadfast environmental stewardship, fostering inclusive social harmony, driving innovation-based progress, and promoting conscious economic prosThe pillars of Sustainability,
Digitalisation, and Talent epitomise
our journey toward sustained
growth, operational excellence,
and meaningful impact within
the communities we serve.
Through our commitment to these
themes, we persist in catalysing
positive change and substantially
contributing to a brighter, more
sustainable future where our
children can thrive.

OUR APPROACH TO SUSTAINABILITY

ADDRESSING OUR STAKEHOLDERS

Adhering to the directions outlined in our 2021-25 Strategic Plan, we assume a sustainable business practice that intends to create environmental, social and economic value for our stakeholders, for all intervenient and interested parties, now and in the future.

We work closely with our stakeholders to develop highly sustainable solutions adapted to local cultural, physical and social contexts for the infrastructure and buildings we design, which ensure fewer impacts during their life cycle. We take a holistic view of the construction sector by seeking sustainability in an integrated and evolutionary way, both in the services we offer and in managing our operations.

We support the transition to more sustainable, responsible and long-lasting societies, and in this sense, we seek to contribute to ensuring a complete and long-term balance between the Environment, Society, and the Economy, through an integrated and comprehensive search for sustainable outcomes both in our projects and in the management of our operations.

As a Group that values leading by example, we take great satisfaction in our ability to create infrastructure and buildings that not only meet our clients' needs but also enhance the quality of life in our communities while demonstrating utmost respect for the environment. Simultaneously, we ensure our stakeholders that our operations, ethics and social practices promote the responsible use of available resources and guarantee the principle of sustainability today and in the future.

By prioritising sustainability, we ensure that our business aligns with responsible environmental practices, minimising our ecological impact and contributing to a building a better world.

We create value and deliver sustainable outcomes ...

... TO OUR CLIENTS

We respond to the needs and expectations of our clients, providing them with fit to purpose, economic and on-time solutions, which reflect a broad demand for sustainability, striving for a positive environmental, social and economic contribution.

... TO OUR EMPLOYEES

We create an environment that enhances the combination of the best skills to develop projects aligned with the principles of sustainability, valuing the experiences of our employees, providing them with the best conditions to thrive and work comfortably.

... TO OUR SOCIETIES

We promote and endorse the improvement of life quality and wellbeing within our societies through the infrastructure and buildings we design, as well as the environmental consulting services we provide.

... TO OUR PARTNERS

We work closely with all our partners, including our business associates, consultants, subconsultants and suppliers to develop mutually beneficial relationships that meet effective sustainability goals.

... TO OUR ORGANISATION

We have evolved from a local to a global provider of engineering, architecture, environmental and sustainability services. We intend to continuously grow sustainably, consciously and positively, by actively supporting the transition to increasingly more sustainable societies towards a carbon-neutral future.

OUR APPROACH TO SUSTAINABILITY

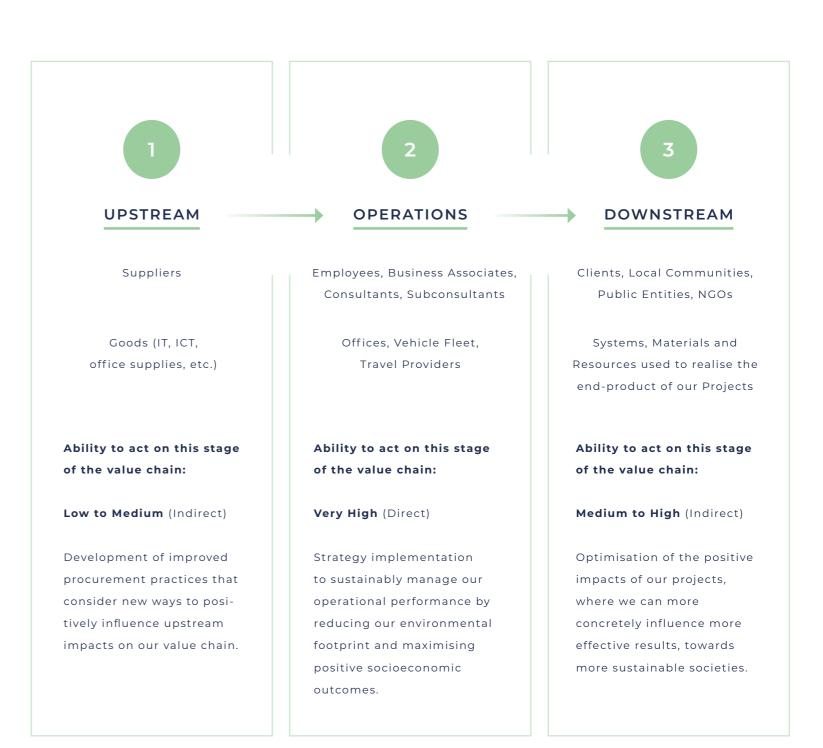
UNDERSTANDING OUR VALUE CHAIN

We take a comprehensive approach to our value chain, ensuring responsible management of our operations and project development while delivering value to our stakeholders.

In our quest for Sustainability, we recognise the pivotal role played by our suppliers in the upstream segment of our value chain. Their crucial services not only enable us to deliver exceptional consulting services but also shape the very essence of our project delivery. Through collaboration and adherence to more sustainable practices, we ensure that our suppliers align with our values, contributing to a shared vision of a better future.

Moving further along our value chain, we place a paramount emphasis on responsible practices within our operations. From our offices to the management of our fleet of vehicles, we seek to minimise our environmental footprint and maximise positive socioeconomic impact. Furthermore, nurturing the well-being of our employees and establishing meaningful partnerships is of utmost importance throughout the entire journey of service provision and project design.

Moreover, our commitment to Sustainability does not end with our direct activities. In the downstream segment of our value chain, we diligently evaluate the impacts of our services on our clients and their stakeholders. By focusing on delivering sustainable outcomes and striving to create lasting positive change, we ensure that our projects leave a meaningful legacy in the communities we serve. As we navigate every facet of our value chain, we remain steadfast in our dedication to making a difference. It is through this comprehensive approach and our collective efforts that we hope to contribute to a holistic and positive impact on the world around us.



GOVERNING OUR SUSTAINABILITY APPROACH

QUADRANTE's Executive Committee holds the responsibility for effectively managing our company. Working collaboratively with our Senior Management and the Transformation Management Office team, they actively engage and steer our environmental, social, and governance topics.

Our Environmental, Social and Governance (ESG) team plays a crucial role in defining our group's strategy and operational objectives, ensuring a comprehensive evaluation of our environmental, social, technological, and economic performance. Their aim is to monitor and enhance our integrated sustainability performance, while ensuring our contribution to a better world.

Comprising leaders and experts in sustainability, environment, human resources, talent, information technologies, digitisation, management, economics, and finance, our ESG team operates with a strong sense of responsibility and upholds the highest standards of integrity, honesty, and professionalism. They strive to achieve optimal sustainability outcomes for both our operations and projects. In this context, to manage all pertinent environmental, social, economic, and technological matters and create forums for discussion and decision-making, we have established sustainability, talent, digital, and financial committees.

We are further committed to fostering diversity within our corporate governance team, prioritising gender, age, and experience inclusivity. As a result, our ESG team is composed of 36% women and 64% men, representing a diverse range of age groups, including 25 to 34 years (21%), 35 to 44 years (36%), and 45 to 54 years (43%). This diversity ensures well-rounded perspectives and informed decision-making, contributing to the overall success of our Sustainability pillar, and related ESG themes.

EXECUTIVE COMMITTEE



Nuno Costa Founding Partner CEO



Joao Costa Founding Partner Head of Buildings and Urban Development



Nuno Martins Founding Partner Head of Energy and Industry



Tiago Costa Founding Partner **Head of Transport** Infrastructures

1. SUSTAINABILITY COMMITTEE



Acting Head of Environment

Sara Capela



Sustainability Manager



Head of Strategy and Transformation



2. TALENT COMMITTEE

Iris Preto Talent



Human Resources Director

Gabriela Silva

3. DIGITAL COMMITTEE



Raquel Bruno IT Director



Paulo Rodrigues Global BIM Manager

4. FINANCIAL COMMITTEE

Manager



Paulo Ferreira Financial Director



João Almeida Financial Controller



Patricia Salvado Financial Assistant

INTRODUCTION QUADRANTE AT A GLANCE

OUR PROJECTS' PERFORMANCE

OUR OPERATIONAL PERFORMANCE

DETAILING OUR FOCUS ON SUSTAINABILITY

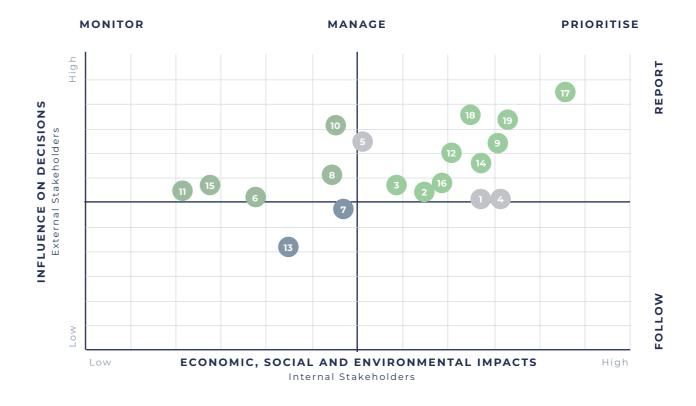
At QUADRANTE we assess our material ESG topics, to reflect our ability to manage and deliver economic, environmental, and social value for our organisation, our stakeholders, and society at large, particularising our approach to Sustainability.

We regularly consult our stakeholders to stratify our approach to sustainability, focusing efforts on the areas where we most influence the economic, social and environmental impacts derived from our activity. In this sense, we promoted an analysis of material topics for sustainability with our clients, partners, employees and managers, within the scope of Objective 4 of our commitment (Transparency and Performance Reporting) to define the central themes for managing our Sustainability performance.

The materiality analysis of QUADRANTE involved an in-depth assessment of our activities and the priorities of our stakeholders. The main material topics of this analysis have shaped the focus of our sustainability strategy, as well as the topics reported here.

Based on this analysis, we grouped the material topics according to operational priority, managed and monitored topics, and reportable and non-reportable topics. Nevertheless, some of the topics not considered as material by our internal stakeholders were monitored and reported because they reflect our values and meet the specific requirements of our stakeholders. On the other hand, material topics with less relevance were followed up on but are not reported in this document.

We intend to consult our stakeholders regularly to review and revaluate our sustainability focus and the associated strategy, objectives and targets.



PRIORITISE AND REPORT

2	Diversity, Equality and Inclusion
3	Human Rights Practices
9	Energy Performance
12	Ethical Business Practices
14	Environmental Compliance
16	Innovation and Digital Transformation
17	Sustainable Project Design
18	Project Lifecycle Impacts
19	Project Climate Change Resilience

MANAGE AND REPORT

1	Financial Health and Performance
4	Occupational Health and Safety
5	Training and Education

MONITORING AND REPORTING

6	Employment Practices and Talent Attraction
8	Water Performance
10	Greenhouse Gas Emissions
11	Project Biodiversity Protection
15	Sustainable Purchasing and Supply Chain

FOLLOW WITHOUT REPORTING

7	Waste Management
13	Cybersecurity and Privacy

INTRODUCTION QUADRANTE AT A GLANCE

NCE

SUSTAINABILITY AT QUADRANTE

OUR PROJECTS' PERFORMANCE

OUR OPERATIONAL PERFORMANCE

OUR SUSTAINABILITY POLICY

At Quadrante, we work daily to develop environmental, social, and economic good practices to foster a sustained equilibrium in the systems we engage with. We aim to design and create value through responsible actions, establishing partnerships with our stakeholders to promote sustainable, responsible, and long-lasting outcomes.

We advocate for sustainable business practices that create value for our stakeholders and society, both presently and in the future. Our Sustainability Policy serves as a guiding commitment for all companies within the QUADRANTE Group to act as drivers of sustainable development. Our aim is to establish a harmonious balance between our organisation's socioeconomic demands, project aspirations, stakeholder expectations, and the planet's resource regeneration capacity in order to achieve sustainable outcomes.

Our mission revolves around developing economically optimised, sustainable, and technically superior solutions for our stakeholders: DESIGNING. DELIVERING. ADDING VALUE. Our belief in creating value rests on pursuing the best solutions to contribute to a better world. We conduct our business to make a positive impact on the environment and society, adhering proactively to internationally recognised standards.

We are committed to consciously managing our activities, ensuring the development of increasingly sustainable services and products, as well as reducing our environmental footprint:

- » IN OUR SERVICES: by embedding sustainable development as a core principle of our services, aligning our portfolio with the United Nations Sustainable Development Goals (SDGs) and positioning sustainability as an outcome of our activity.
- » IN OUR PROJECTS: by implementing new strategies and tools to advance the sustainability performance of our projects, ensuring the adoption of international best practices and the empowerment of our employees.
- » IN OUR OPERATIONS: by monitoring and managing our impacts, setting resource utilisation and decarbonisation goals, and regularly reviewing management mechanisms.

We deeply understand that the infrastructure and buildings we design are our legacy to future generations. Thus, we take a holistic approach to Sustainability (Material Topics 17, 11 and 19) and consider the full lifecycle of our projects (Material Topic 18), while exploring digitalisation (Material Topic 16) and providing services aligned with the UN SDGs.

We strive to reduce our environmental impact (Material Topics 8, 9, 10, and 15), while elevating our stakeholders well-being (Material Topics 2, 3, 4, 5, 6), fostering economic prosperity (Material Topic 1), advancing digitalisation (Material Topic 16), and fostering good corporate practices (Material Topics 3, 12, and 14).

We contribute daily to meet the needs and expectations of our stakeholders, while ensuring the capacity to meet the needs of future generations. We actively promoting this logic within our value chain to provide:

- » **OUR CLIENTS:** High-quality services and products reflecting a widespread demand for sustainability, aiming to make a positive environmental, social, and economic contribution to all involved stakeholders;
- » OUR EMPLOYEES: A healthy, comfortable, and safe working environment that promotes their well-being, professional and personal development, as well as the empowerment of their human capital, valuing their individual experiences and recognising the significance of their contributions;
- » **OUR PARTNERS:** An open and trustful relationship for mutual benefit, fostering the development of sustainability best practices within our value chain.

INTRODUCTION QUADRANTE AT A GLANCE

SUSTAINABILITY AT QUADRANTE

OUR PROJECTS' PERFORMANCE

OUR OPERATIONAL PERFORMANCE

SUBSEQUENT DEVELOPMENTS

ATTACHMENTS



SUSTAINABILITY IN OUR PROJECTS

At QUADRANTE, we acknowledge the profound responsibility we bear towards society and project stakeholders in enhancing the sustainability performance of our infrastructure and buildings, as a means to actively design and shape a better world.

We deeply understand that the infrastructure and buildings we design are our legacy to future generations. This awareness drives us to take a holistic approach to sustainability (Material Topics 17, 11 and 19) and consider the full lifecycle of our projects (Material Topic 18), while exploring digital transformation opportunities (Material Topic 16).

We prioritise managing our performance with a focus on the 5 P's of Sustainability in our projects: Principles, Practices, Progress, Portfolio and Products. We have formulated a corporate development strategy rooted in Pillars 1 - Focusing on the UN SDGs and 3 - Designing for Sustainability of our commitment, to strengthen sustainable development as a core strategy and sustainability as a major outcome of all our projects.

As stewards of sustainable development, we wholeheartedly embrace the power of sustainable design and consulting to create a better future for all.

PRINCIPLES

By aligning our strategic vision with the United Nations Sustainable Development Goals (UN SDGs), we strive for tangible progress in environmental responsibility, social impact, and economic prosperity, thus playing our part in building a better world. In this context, our projects follow seven Sustainability Design Principles, summarising our perspective as an eco-conscious organisation and a passionate sponsor of sustainable development.

PRACTICES

We have embraced a proactive d sign approach to sustainable development by early addressing our projects' potential for positive outcomes. By closely collaborating with our clients and project stakeholders, we ensure the enhancement of design benefits, aligned with the objectives of the UN SDGs. Thus, we offer our clients various routes to optimise their projects sustainable outcomes, while addressing crucial social, environmental, and economic challenges.

PROGRESS

With sustainability and digitalisation as fundamental drivers of our organisation's growth and success, we have developed a new sustainable design thinking tool, supported by an embedded methodology, to empower our design teams in delivering enhanced sustainability outcomes to our clients and stakeholders. Additionally, we embraced digital transformation as a powerful tool to foster innovation and achieve excellence in our projects.

PORTFOLIO

Building upon the objectives of the UN SDGs, we focused efforts on delivering sustainable outcomes across our services. We have undergone a comprehensive review and expansion of our portfolio of consulting and design services in Engineering, Architecture, Environment, and Sustainability. This approach allows us to deliver products that are increasingly aligned with the UN SDGs, and contribute effectively to creating a better world.

PRODUCTS

While we ensure the optimisation and enhancement of our projects' design upstream, downstream, we measure their output against the UN SDGs. Our pledge to Objective 1 - Focusing on the UN SDGs - guides us in identifying the portion of our revenues that contributes to our Core SDGs (6, 7, 9, 11, and 13). By measuring our projects' impact we can ensure that our work contributes to a more sustainable and prosperous future for all.

INTRODUCTION SUSTAINABILITY AT QUADRANTE OUR PROJECTS' PERFORMANCE

INTRODUCTION

EVOLVING OUR DESIGN METHODOLOGY

OUR COMMITMENT TO SUSTAINABILITY IN OUR PROJECTS

At QUADRANTE, we are committed to enhancing the quality of life and wellbeing of our communities. We prioritise sustainable design practices that deliver enhanced sustainability performance aligned with the UN SDGs, focusing on a set of core sustainability principles in all our projects.

We continuously act upon improving project performance, with a specific focus on fulfilling the objectives underlined in the United Nations Sustainable Development Goals (UN SDGs). While QUADRANTE's activities indirectly influence many of the 17 SDGs, to advance progress more effectively, we focus on those SDGs that best align with our fields of expertise and design and consulting activities.

We have determined a set of five SDGs, as our Core SDGs (1st tier Goals), namely SDGs 6 (Clean Water and Sanitation), 7 (Affordable and Clean Energy), 9 (Industry, Innovation and Infrastructure), 11 (Sustainable Cities and Communities), and 13 (Climate Action). In addition to our Core SDGs, we further endorse the objectives of SDGs 3 (Good Health and Wellbeing), 12 (Responsible Consumption and Production), 14 (Life Below Water), and 15 (Life on Land) in our design principles as Complementary SDGs (2nd tier Goals), as these are inherently influenced during the lifecycle of the assets we design. Nevertheless, we take into consideration the implications of all other SDGs (3rd tier Goals) in all our projects.

Moreover, at QUADRANTE, we adhere to internationally recognised environmental principles, as outlined in the "Rio Declaration on Environment and Development" by the United Nations. In this context, we prioritise the "Precautionary Principle", which emphasises the need for taking precautionary measures in the face of potential environmental risks, even in situations of scientific uncertainty.

By instilling a holistic and integrated approach to sustainability and the environment within our team of engineers, architects and consultants, we ensure the delivery of the best possible outcomes for our clients and stakeholders. Our projects follow seven Sustainability Design Principles, which summarise our perspective as a conscious business in our Industry, and instil our role as an enthusiastic sponsor of sustainable and resilient development.

OUR SUSTAINABLE DESIGN PRINCIPLES



QUALITY OF LIFE AND WELLBEING

Promote the improvement of the quality of life and wellbeing within our societies, through our infrastructures and built environments.



CLEAN WATER AND SANITATION

Design and provide access to clean water and sanitation, promoting the sustainable local management of the water cycle.



AFFORDABLE AND CLEAN ENERGY

Disseminate access to reliable, modern and sustainable energy sources, with an emphasis on decarbonisation and renewable energies.



GREEN INDUSTRY, INFRASTRUCTURE, AND INNOVATION

Design more resilient infrastructures and built environments, fostering sustainable industrialisation and local innovation.



SUSTAINABLE CITIES AND COMMUNITIES

Contribute to making the places and communities where we operate and intervene more inclusive, safe, resilient and sustainable.



CLIMATE ACTION

Develop mitigation and adaptation strategies to tackle climate change and decarbonisation, while protecting all and their activities.



PLANETARY BOUNDARY RESPECT

Implement strategies to reduce the impacts of our societies on the environment and reverse the damage caused to date.

OUADRANTE AT A GLANCE SUSTAINABILITY AT OUADRANTE OUR PROJECTS' PERFORMANCE

OUR OPERATIONAL PERFORMANCE SUBS

EVOLVING OUR DESIGN METHODOLOGY

OUR SUSTAINABLE DESIGN APPROACH

We have embraced a proactive design approach to sustainable development, prioritising the optimisation of our projects' potential for positive and long-lasting sustainability outcomes, through close collaboration with project stakeholders.

At Quadrante, we assess the potential alignment of all our projects with the UN SDGs from their inception as business opportunities. Throughout the strategic definition stage, we scrutinise projects to identify contributions to the UN SDGs, addressing environmental, social, and economic challenges. We capitalise on the potential of our projects to incorporate more robust sustainability objectives, aligning with our Core SDGs (6, 7, 9, 11, and 13) and Complimentary SDGs (3, 12, 14, and 15), during the preparation and briefing stage.

Our design approach then incorporates three incremental and complementary design routes to enhance the sustainability outcomes of our projects. We provide our clients with support and flexibility, enabling them to choose the level of sustainability integration that best aligns with their needs and objectives.

The first design route is simplified, incorporating our Sustainability Design Principles into project development. By focusing on the most relevant sustainability principles to the project, we ensure a baseline sustainability level as a project outcome. This pathway represents the prevailing choice among our projects. The second design route, adds a bespoke sustainability strategy, designed to address key sustainability challenges and maximise outcomes. Throughout 2022, there has been an increase in the number of projects embracing this more detailed approach.

The third design route transcends standard industry standards by adding to the second route-specific sustainability assessments that use dedicated key performance indicators (KPIs) throughout project development to ensure enhanced sustainability levels. We are committed to advancing this route to become our standard approach for project development. Therefore, we are developing new tools to support this approach and provide project stakeholders with practical ways to monitor and enhance sustainability performance.



INTRODUCTION QUADRANTE AT A GLANCE SUSTAINABILITY AT QUADRANTE OUR PROJECTS' PERFORMANCE

EVOLVING OUR DESIGN METHODOLOGY

ECO-CONSCIOUS QUADRANTE'S SUSTAINABLE DESIGN THINKING FOR A BETTER WORLD

To progress our design approach with a strong focus on sustainability, we are developing an innovative eco-conscious design thinking tool. This powerful tool intends to empower our teams to deliver enhanced sustainability outcomes in our projects.

Our new design thinking ecotool, ECOQUEST, short for Eco-conscious QUADRANTE's Sustainable Design Thinking for a Better World, will represent a powerful addition to our design process and embedded approach. ECOQUEST is designed to deliver immense value to our stakeholders by integrating the objectives of the United Nations Sustainable Development Goals (UN SDGs) with the best practices from internationally recognised sustainability assessment systems like BREEAM®, LEED®, and LIDERA®.

To empower our projects in achieving remarkable sustainability performance with enhanced outcomes, our ecotool will seamlessly navigate through our design approach and design routes. ECOQUEST features a comprehensive toolkit, including an SDGs' project alignment questionnaire, a sustainable outcomes appraiser, dedicated sustainability strategies, and assessment criteria with key performance indicators.

ECOQUEST will ensure a comprehensive and effective approach to sustainability, empowering design teams to address critical facets of sustainable development, including: (1) territorial integration, (2) land use and biodiversity, (3) water and (4) energy cycles, (5) resource consumption, (6) climate action, (7) health and well-being, (8) community building, and (9) mobility.

With this new ecotool, we will enhance the ability to assess and determine the overall sustainability performance of our designs. Empowered by this knowledge, we intend to take the lead in driving sustainable change and making a meaningful impact on the world. We want to evaluate the effects of our design decisions on the planet and the communities we serve, ensuring that we contribute capably to a better world.



OUR PROJECTS' PERFORMANCE



ECO-CONSCIOUS QUADRANTE'S SUSTAINABLE DESIGN THINKING FOR BETTER BUILDINGS





















SOUND TERRITORIAL CONTEXT

SUSTAINABLE LAND USE & BIODIVERSITY REGENERATIVE WATER CYCLE

ECO-CONSCIOUS ENERGY CYCLE

RESPONSIBLE CONSUMPTION

MINDFUL CLIMATE ACTION SUSTAINED HEALTH AND WELLBEING

SUSTAINABLE PLACES GREEN CONNECTIVITY AND COMMUNITIES

AND TRANSPORT

Sustainable Location Settlement Density Local Amenities

Mobility Levels

Soil Management Nature-based Spaces **Ecological Dynamics** Water Performance Water Cycle

Energy Performance Renewable Energy

Life Cycle Analysis * Waste Management Low Carbon Design Safety & Resilience

Visual Comfort Thermal Comfort Fresh Air & Ventilation

Acoustic Comfort *

Landscape Cohesion Outdoor Spaces Socioeconomic Benefits

Accessibility * Low Impact Mobility

PROGRESS AND NEXT STEPS

During 2022, we proudly introduced the inaugural version of our project support tool, titled ECOQUEST for BUILDINGS, specifically tailored for residential building typologies. Throughout the year, the tool underwent rigorous trials and extensive testing, to understand its efficacy in delivering sustainable outcomes for residential projects.

Later in 2022, we initiated the use of the tool in ongoing residential projects within our Buildings and Urban Development Business Unit. We are committed to completing

this process by 2023, while also expanding development to other building typologies. Additionally, we will embark on the development of ECOQUEST for INFRASTRUCTURE, applying it across other Business Units. Looking ahead, our vision is to empower the delivery of sustainable outcomes to our stakeholders by offering diverse versions of ECOQUEST, tailored to the distinct project typologies within our portfolio.

INTRODUCTION QUADRANTE AT A GLANCE SUSTAINABILITY AT QUADRANTE OUR OPERATIONAL PERFORMANCE SUBSEQUENT DEVELOPMENTS ATTACHMENTS

EVOLVING OUR DESIGN METHODOLOGY

PROJECT-CENTRIC INNOVATION AND DIGITAL TRANSFORMATION

At Quadrante, we understand the importance of sustainability and digitalisation in driving internal transformation, external differentiation, and innovation promotion in our projects.

With this in mind, we have prioritised adopting Building Information Modelling (BIM) capabilities to further progress our design method. By leveraging digital technologies, we aim for improved project management, collaboration, and sustainability outcomes. In our work environment 3D models can serve as the foundation for various technologies and enable seamless collaboration among design teams and other project stakeholders. By extracting data from 3D models, performance modelling, estimation, and other critical construction processes can be enhanced. In this context, the ability to efficiently capture, share, and test data-rich models promotes higher project performance, minimises errors and incompatibilities during design and construction, additionally enabling higher operational efficiency.

BUILDING INFORMATION MODELLING TOOLS

A holistic approach to sustainability starts at the beginning of the project, and BIM has helped QUADRANTE improve the way it designs. Each member of our design teams can quickly access a complete, real-time summary of the proposed constructive solutions, products and materials, how they will be manufactured and installed, and how post-construction activities will develop.

The use of BIM at QUADRANTE thus facilitates sustainability assessment, for example, by comparing energy efficiency strategies, evaluating code compliance, and measuring carbon emissions. BIM also enables conflict detection, optimising resource usage, and foreseeing and minimising construction impacts. It further improves construction efficiency through lean design practices and accurate information exchange, reducing rework and waste. Using Al-driven warnings, BIM can also support asset management by creating data-rich 3D models for effective maintenance planning, optimising the operation stage of the asset's lifecycle.

BUILDING PERFORMANCE ANALYSIS

Design decisions affect energy performance and compliance with building standards, climate change initiatives. Likewise, green certifications require designers to simulate and measure energy performance in varied scenarios.



CE SUSTAINABILITY AT QUADRANTE OUR PROJECTS' PERFORMA

OUR OPERATIONAL PERFORMANCE

ATTACHMENTS

EVOLVING OUR DESIGN METHODOLOGY

PROJECT-CENTRIC INNOVATION AND DIGITAL TRANSFORMATION

In 2022, we initiated the testing of new Building Performance Analysis Software alongside GIS Systems, evaluating real-world conditions to understand the impact of solar exposure, thermal properties, lighting, views, and airflow on the energy performance and efficiency of our designs. Given the focus on sustainability and the need for optimised resource utilisation, improved energy efficiency, and integration of renewable energy and grid interactivity, these advanced analysis and modelling tools enable our designers to assess energy requirements and capabilities at an earlier stage in the design process.

PROJECT MANAGEMENT INFORMATION SYSTEM

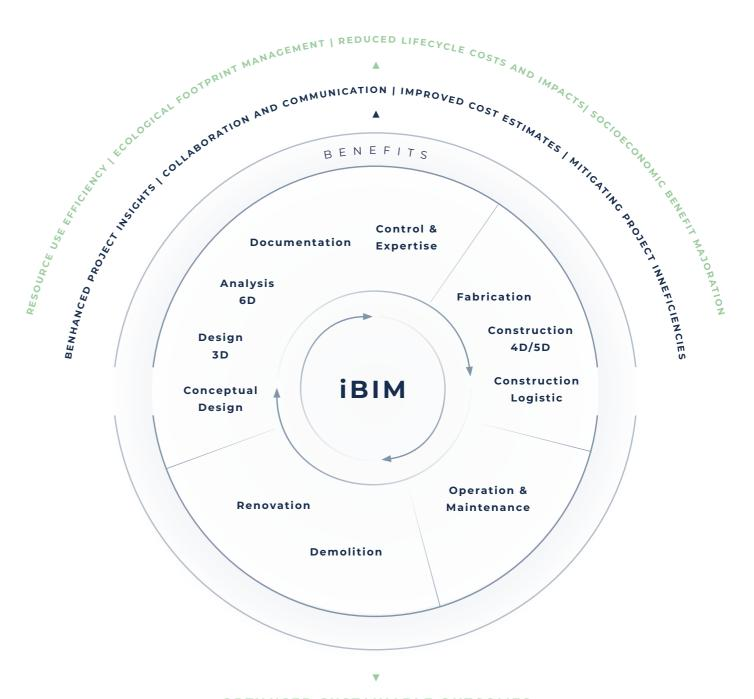
QUADRANTE has implemented a new Project Management Information System (PMIS) intended to streamline our design and consulting processes, further enhancing the sustainability of our projects. By automating the transfer process and capturing all documents and comments within the system, PMIS ensures that our designers and consultants can perform their tasks at the right time, minimising delays and inefficiencies. This streamlined process additionally reduces the need for excessive printing of documents and the consumption of office space for storage.

We have equipped our PMIS with a common data environment (CDE), thus offering a centralised platform that serves as a single source of information for all stakeholders involved in the project lifecycle. This eliminates the need for multiple fragmented systems and promotes transparent and accurate communication among our teams. Moreover, having a shared understanding of project data and documentation allows for better collaboration and coordination, which improves productivity and reduces the risk of errors during our design processes.

NEXT STEPS

INTRODUCTION

In the next few years we intend to continue building on our BIM and GIS capabilities, incorporating state-of-the-art technologies to improve the performance of our designs. We will expand the use of enhanced digital technologies, such as BIM, GIS, or other Performance Analysis Tools in all our Business Units enthusiastically contributing to smart city building, building and infrastructure design management, the adoption of lean and modular construction practices, automation support, and environmental and socioeconomic impact reduction.



OPTIMISED SUSTAINABLE OUTCOMES

QUADRANTE AT A GLANCE SUSTAINABILITY AT QUADRANTE OUR PROJECTS' PERFORMANCE OUR OPERATIONAL PERFORMANCE SUBSEQUENT DEVELOPMENTS

TAKING ACTION FOR SUSTAINABLE OUTCOMES

OUR PORTFOLIO OF SERVICES

Building upon the objectives of UN Sustainable Development Goals (UN SDGs) and our Sustainability Commitment, we have focused our efforts on promoting sustainable outcomes throughout our portfolio of services, as a way to meet our planet's and societies' most pressing challenges.

By aligning our strategic vision with the UN SDGs, we strive for tangible progress in environmental responsibility, social impact, and long-term sustainability, thus playing our part in building a better world. In this context, we have undergone a comprehensive review and expansion of our portfolio, to deliver better design and consulting services in Engineering, Architecture, Environment, and Sustainability that align with the UN SDGs.

Our existing portfolio significantly contributes to a wide range of UN SDGs, which includes:

- 1. through our **Special Projects** Airports · Healthcare · Special Buildings · Mining · Ports we primarily promote SDGs 3, 9, 11 and 12.
- 2. in our **Transport Infrastructure** projects Roads and Highways · Railways · Metros · Bridges · Tunnels we predominantly advance SDGs 3, 9 and 12.
- 3. our **Energy and Industry** projects Energy Production, Transmission and Distribution Infrastructure · Oil and Gas Infrastructure and Plants · Industrial Facilities · Factories primarily support SDGs 7, 9, and 12.
- 4. in our **Buildings and Urban Development** projects Residential Units · Offices · Retail · Hospitality · Real Estate we mainly contribute to SDGs 3, 11, and 12.
- 5. Our **Waste and Water Utilities** projects Urban Hydraulics · Hydropower · Irrigation and Drainage · Water Resources · Waste and Wastewater mostly align with SDGs 6, 7, and 12.
- 6. Our **Environment** projects Land Use Planning · Capital Project Support · Risk Assessment · Environmental Management · Operational Performance · Corporate Sustainability and ESG · Sustainability, Resource Efficiency and Climate Change provide substantial backing across all SDGs, with a focus on SDGs 3, 6, 7, 9, 11, 12, 13, 14, and 15.
- 7. Our **Construction Management and Supervision** projects Management and Supervision · Procurement · Information Management · Health and Safety · Quality, Cost, Environmental, and Planning Control primarily contribute to SDGs 3, 9, 11 and 12.

SUSTAINABILITY AT QUADRANTE



OUR PROJECTS' PERFORMANCE

TAKING ACTION FOR SUSTAINABLE OUTCOMES

OUR PORTFOLIO OF SERVICES



A COMPANY DEDICATED TO SUSTAINABILITY AND CLIMATE CHANGE

Within the QUADRANTE Group, ECOPROGRESSO plays a vital role in enhancing SDG and ESG metrics through dedicated consulting services.

As the first Portuguese company specialising in carbon management and climate change, Ecoprogresso has established itself as a leader in the field with a wide range of services and extensive expertise.

ECOPROGRESSO shares a common mission with the QUADRANTE Group, working towards achieving sustainable outcomes:

CREATING VALUE IN A CHANGING
CLIMATE, CONTRIBUTING TO
A PURE FUTURE!



Sustainability

We support your company on sustainable goal definition, resource management and performance assessment.



Be CARBONFREE

With this patented carbon neutrality certification we help your company to be carbon neutral.



Climate Support Projects

We help you design your mitigation project, increasing your asset's GHG emission reduction potential.



Carbon Management

We provide support for carbon

management and monitoring

to help you reduce your footprint

and progress towaards neutrality.

Public Policies

We collaborate in defining and implementing climate and sustainability policies in our communities.



Green Investments

We advise on the best instruments to implement sustainable measures in your investments, transforming demands into opportunities.

OUR OPERATIONAL PERFORMANCE

INTRODUCTION QUADRANTE AT A GLANCE SUSTAINABILITY AT QUADRANTE OUR PRO

OUR PROJECTS' PERFORMANCE

TAKING ACTION FOR SUSTAINABLE OUTCOMES

OUR PROJECTS' OUTPUTS

We contribute to the United Nations Sustainable Development Goals (UN SDGs) through our designs and the work we develop for our clients and their stakeholders, thus delivering sustainable solutions that prioritise environmental responsibility, and positive socioeconomic impact.

While we ensure the optimisation and enhancement of our projects' environmental, social and economic contribution upstream through design inputs aligned with the UN SDGs during project development, downstream, we measure project output by identifying the portion of our revenues that contributes to ensuring integrated and comprehensive sustainable development outcomes in our Core SDGs (6, 7, 9, 11, and 13).

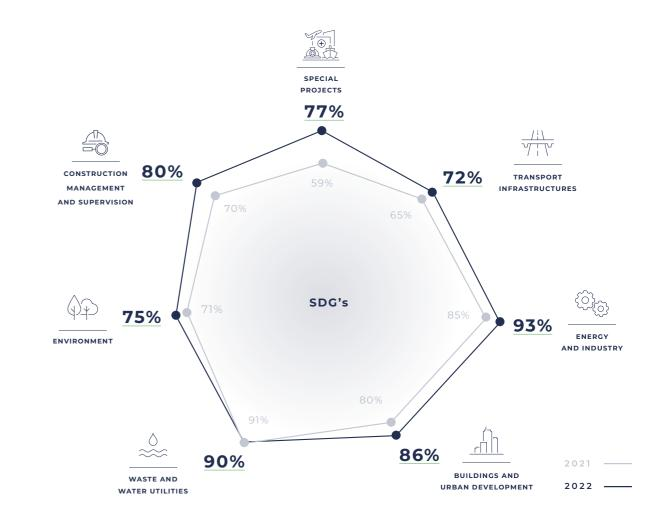
At QUADRANTE, we have implemented a process to identify the portion of our project revenues that contribute to the UN SDGs. We utilise a customised analysis matrix embedded in our project management systems, which aligns the project typology, location, and expected sustainability outcomes with the targets outlined in the SDGs, as published in the UN Global Compact Guide to Business Reporting on the SDGs.

By utilising this mapping process, we are able to determine how our projects align with specific SDGs and assess the level of contribution they make towards achieving those goals. Following this perspective, we identified that 73% of our revenues in 2021 contributed to supporting the UN SDGs objectives (considering revenues contributing to our Core SDGs, and excluding duplications where projects contributed to more than one).

Through our ongoing commitment to Sustainability, 80% of our revenues in 2022 were directly aligned with supporting the objectives of the UN SDGs (considering revenues contributing to our Core SDGs, and excluding duplications).

Achieving this milestone matches our goal of reaching 80% of contributing revenues by 2025. However, we remain dedicated to monitoring our progress throughout 2023 to confirm this positive trend and ensure its continuation. Based on our findings, we will adjust our goals and ambitions accordingly, further enhancing our efforts to drive sustainable outcomes across our services, practices, and design outcomes.

SUSTAINABILITY AT QUADRANTE













2022 > 37%

Of Gross Revenues

OUR PROJECTS! REPEARMANCE



RUBI LINE OF THE OPORTO METRO **ICASA DA MÚSICA - SANTO OVÍDIO**1

Country: Portugal Location: Oporto Client: Metro do Porto

Consortium: AYESA | QUADRANTE

CHALLENGE

The Rubi Line project aims to establish a new metro line, connecting the cities and urban areas of Oporto and Gaia in northern Portugal, spanning across the Douro River. This new line will alleviate the burden on existing lines within the Oporto metro network. Serving as a key interface, it will link numerous landmarks in both cities, including Casa da Música, Universities, Shopping Centres, Hospitals, Services, the Railway North Line, and the future High-Speed Rail connection. With an estimated influx of over 12 million new passengers annually, this infrastructure will significantly enhance urban mobility in Oporto and Gaia, making it a highly impactful and transformative project.

PROPOSED SOLUTION

The Rubi Line will be a 6.45 km long metro double line comprising eight new metro stations that connect Casa da Música Station in Oporto to Santo Ovídio Station in Gaia. The proposed solution encompasses the line traversing a densely populated urban environment, using 3.3 km of track running through three tunnels with five emergency and ventilation shafts and 3.1 km running at surface level, incorporating several viaducts, underbridges, overbridges, and a network of connecting roads. Quadrante's team was responsible for the design of the new track, structures for seven new stations and five shafts, a cut & cover tunnel, new roads, five viaducts, four underpasses, one overbridge, three pedestrian bridges, multiple retaining walls, and all associated works related to the affected services. Additionally, Quadrante conducted geological and geotechnical studies for the whole project.

CONTRIBUTION TO SUSTAINABILITY

The new Rubi Line plays a pivotal role in fostering the sustainable development of this metropolitan region's urban infrastructure. By providing a seamless and efficient transportation option, it is poised to make a substantial impact on reducing individual commuting vehicle traffic between Oporto and Gaia. As a result, there will be a noteworthy decrease in carbon emissions, contributing significantly to the region's environmental goals and promoting cleaner air for its residents. Beyond the environmental benefits, the Rubi Line's presence directly enhances the overall quality of life for inhabitants in both cities, generating €2,053 million net socioeconomic benefits over the period 2026-2051. Improved accessibility and enhanced connectivity between key locations enable a more convenient and stress-free urban lifestyle, offering residents a seamless and enjoyable commuting experience.

12 M

-14,228

-11.866 tCO₂e/ YEAR

Passengers Served by the Metro Line per Year Automobile Reduction

GHG Emission Reduction During 1st Operational Year SUBSEQUENT DEVELOPMENTS







LAGOA SALGADA MINE OPERATION

AUTOMATION STUDY FOR

Country: Portugal Location: Grândola Client: Ascendant Resources Inc.

CHALLENGE

In this study, we partnered with our clients to transform the Lagoa Salgada Underground Mine, a greenfield project, into a progressive "mine of the future", thus endorsing more sustainable industrialisation processes, contributing to the global energy transition process and fostering industry innovation. The key challenge we faced was to improve operational effectiveness and reduce socioenvironmental impacts, while ensuring higher profitability and investor attractability.

PROPOSED SOLUTION

Leveraging on QUADRANTE's expertise, we developed this automation study around five key pillars: communication system, equipment automation, data handling, safety, and component electrification. Our study established an optimal underground communications network, determining the level of automation and equipment necessary for operational effectiveness. The study further proposed new autonomous systems for data retrieval, storage, and analysis, as well as safety enhancements resulting from improved communications, automation, and electrification. Moreover, we also identified mine fleets that would benefit from electrification, considering their impact on the overall environmental footprint and operating costs of the mine.

CONTRIBUTION TO SUSTAINABILITY

Through our comprehensive approach to the challenge at hand, we have made substantial strides towards sustainability. Our efforts have led to a reduction in the mine's future environmental impact and an enhancement of its overall efficiency through the adoption of automation, electrification, and advanced data handling techniques. The implementation of autonomous systems and improved safety features has not only ensured the wellbeing of workers but has also promoted responsible and sustainable mining practices. By establishing a more profitable and attractive operational process, we have set the foundation for sustainable growth, attracting investors who share the project's commitment to environmental and social responsibility.



≈ **-6,000**

Improved Safety Standards & Score **GHG Emission** Reduction

Operational Cost Reduction

UR OPERATIONAL PERFORMANCE SUBSEQUENT DEVELOPMENTS ATTACHMENTS

CINCO DISTRICT

Country: Portugal Location: Carnaxide, Oeiras

Client: NHOOD | THE EDGE GROUP Partners: CHAPMAN TAYLOR | BOOST

CHALLENGE

The development of an innovative sustainable living district, comprising an Office Tower, two Office Buildings, a Hotel, a Plaza, and complementary amenities and services, aimed at creating a unique work ecosystem that fosters talent, productivity, and authenticity, posed as the major challenge we encountered in this project. The project's paramount goal is to achieve an all-encompassing and exemplary sustainability performance, generating positive environmental impacts and ensuring the highest standards of health and well-being, supported by a BREEAM (Very Good) certification for the whole masterplan, and LEED (Platinum), WELL (Platinum) and WiredScore (Silver) certifications for the office tower and the two office and retail buildings.

PROPOSED SOLUTION


We collaborated closely with Chapman Taylor and BOOST - Architecture Studio architects from the initial design stages, ensuring the incorporation of the client's vision for building quality, environmental performance, and operational efficiency. The proposed solution comprises an 80-meter-tall, 20-floor office tower featuring a striking vertical garden as the district's centrepiece. This tower stands above a stepped podium, which consists of two other office and retail buildings with a magnificent 7,000 m² green terraced roof, complemented by a central plaza and a Business Hotel. The central plaza serves as the heart of the district, carefully designed to be a vibrant and dynamic space capable of hosting various events and cultural initiatives, while concentrating a wide range of services and amenities to foster an exceptional work-life balance for all users.

CONTRIBUTION TO SUSTAINABILITY

This thoughtfully designed project boasts distinctive aesthetics while embracing environmental responsibility. This sustainable living district offers all the amenities necessary for an exceptional work-life balance. Open terraces seamlessly connect office workspaces to green spaces, promoting a harmonious integration between interior and exterior environments. The rooftop gardens serve as natural thermal insulation, utilising native plant species to foster local biodiversity and reduce water usage. Emphasising low-impact mobility, the district prioritises accessibility, supports electric vehicles, and offers proximity to public transportation. To further enhance sustainability, our design incorporates smart energy and water-efficient technologies, alongside water reuse and renewable energy production systems. The district's buildings boast superior energy and water performance levels, while also providing enhanced thermal comfort, air quality, and daylight levels. The district's commitment to sustainability is further evident through reduced life-cycle impacts and the conscientious consumption of raw materials.

VERY GOOD PLATINUM PLATINUM SILVER

BREEAM LEED WELL WIREDSCORE



STORAGE CAPACITY ENHANCEMENT AT SERRA DE ÁGUA HYDROELECTRIC POWER PLANT

Country: Portugal Location: Madeira Island

Client: EEM - Empresa de Eletricidade da Madeira, S.A.

CHALLENGE

The volume of usable water at the Serra de Água hydropower plant, after the ongoing remodelation, allows it to operate at maximum capacity (with a design flow of 2.9 m³/s) for approximately 1 hour, under a scenario of increased power demand. Given the future significance of this hydropower plant in Madeira Island's regional power generation system, there is a planned expansion of the reservoir's storage capacity to guarantee a 3-hour autonomy at full load, approximately adding an extra 18,000 m³. Further, ensuring environmental preservation and strengthening the resilience of the water intake, transport, and storage system for the entire hydropower facility were the additional challenges considered and tackled in this project.

PROPOSED SOLUTION

To achieve the additional reserve capacity in Serra de Água hydropower plant, our design team studied four distinct solutions : (1) a new reservoir, with an approximate footprint of 3,500 m², located about 800 m away and connected to Galeria Grande through a bidirectional conduit, using the descending water flow for energy generation; (2) a new reservoir, with an approximate footprint of 1,000 m², located near the access of Galeria Grande and connected to it; (3) Three new tunnel storage solutions connected to Galeria Grande; or (4) a new reservoir adjacent to Galeria Grande and a connecting tunnel to Levada do Canal do Norte, interconnected with the hydropower plant's intake chamber through Galeria Grande. After careful evaluation, Option 4 emerged as the chosen solution, comprising the construction of a new reservoir with a storage capacity of 4,200 m³ and a tunnel approximately 1400 m long, connecting Levada do Canal do Norte at the point where it meets the Levada das Rabaças, and the hydropower plant's intake chamber through Galeria Grande. This tunnel will enable an additional storage capacity of approximately 16,500 m³.

CONTRIBUTION TO SUSTAINABILITY

The project's objective is to enhance the local energy production capacity through renewable sources, simultaneously lowering greenhouse gas emissions associated with non-renewable energy production, and strengthening the ability to combat forest fires by constructing a new reservoir that facilitates water collection through aerial and terrestrial methods. Additionally, the new tunnel's water storage capacity will complement these efforts, further ensuring the project's ability to effectively manage local water resources and contribute to climate action in a sustainable manner.











Renewable **Energy Supply** Resilience of The Energy **Production System**

GHG Emission Reduction

Sustainability Report 2022 . QUADRANTE GROUP

WATER IRRIGATION DAMS AT HERDADE DA BALIZA

Country: Portugal Location: Castelo Branco

Client: COSABE – Companhia Silvoagrícola da Beira, SA

CHALLENGE

The primary challenge of this project was to secure a water source capable of supporting the irrigation of approximately 1,370 hectares of cork oak (Quercus suber) plantation within the scope of the "Herdade da Baliza Reforestation Project".

To address this challenge, the project aimed to obtain water from sources that would avoid using groundwater. Therefore, the option was to build two dams to harness rainwater, eliminating the need to capture water from the Pônsul River. This strategic approach aimed not only to alleviate possible pressure on local water sources but also to contribute to a reduction in energy consumption. It should be emphasised that the property already had a forestry vocation and that this project's main objective is reforestation with an indigenous species.

PROPOSED SOLUTION

The proposed sustainable solution involved developing two new irrigation dams in Ribeira da Fiadeira and Ribeira de Monsanto. These dams will form an integral part of the more comprehensive reforestation initiative at Herdade da Baliza. This initiative encompasses two phases: Phase I involves establishing a system of rainwater dams to irrigate 540 hectares of cork oak forest area; Phase II focuses on expanding the reforested area to encompass 1,370 hectares. During Phase II, treated wastewater from the Castelo Branco Wastewater Treatment Plant will be integrated with the rainwater captured in the dams for irrigation purposes. These new dams represent a sustainable and ecologically conscious approach to watering the newly planted areas.

The main objective of installing this temporary irrigation system is to support the initial growth of cork oaks (10 to 20 years), helping them during the critical periods that result from climate change, which is increasingly evident. The introduction of water in these initial years of settlement development will allow for more significant tree growth and the anticipation of the first cork extraction (respecting the perimeter stipulated by law) without damage to the trees, consequently delivering an earlier economic return. Subsequently, cork extraction cycles specified in current legislation will be respected.

CONTRIBUTION TO SUSTAINABILITY

The project significantly enhances biodiversity in forested areas, in full compliance with the management guidelines for wooded spaces in the Tagus International Natural Park. Moreover, using water for irrigation from the new dams avoids additional pressure on existing water resources. The use of grey water in the project's second phase also contributes to this objective, as it guarantees the reuse of a currently wasted resource, thus promoting the circular economy. In both phases of the project, there is a contribution to the mitigation of climate change due to the installation of a cork oak forest and the consequent shift in land use, as a non-native species previously occupied it. Furthermore, it introduces greater adaptability and climate resilience. The cork oak helps to mitigate vulnerability to forest fires (an indirect result of increased temperatures and reduced humidity) while promoting the safeguarding of local fauna and flora.

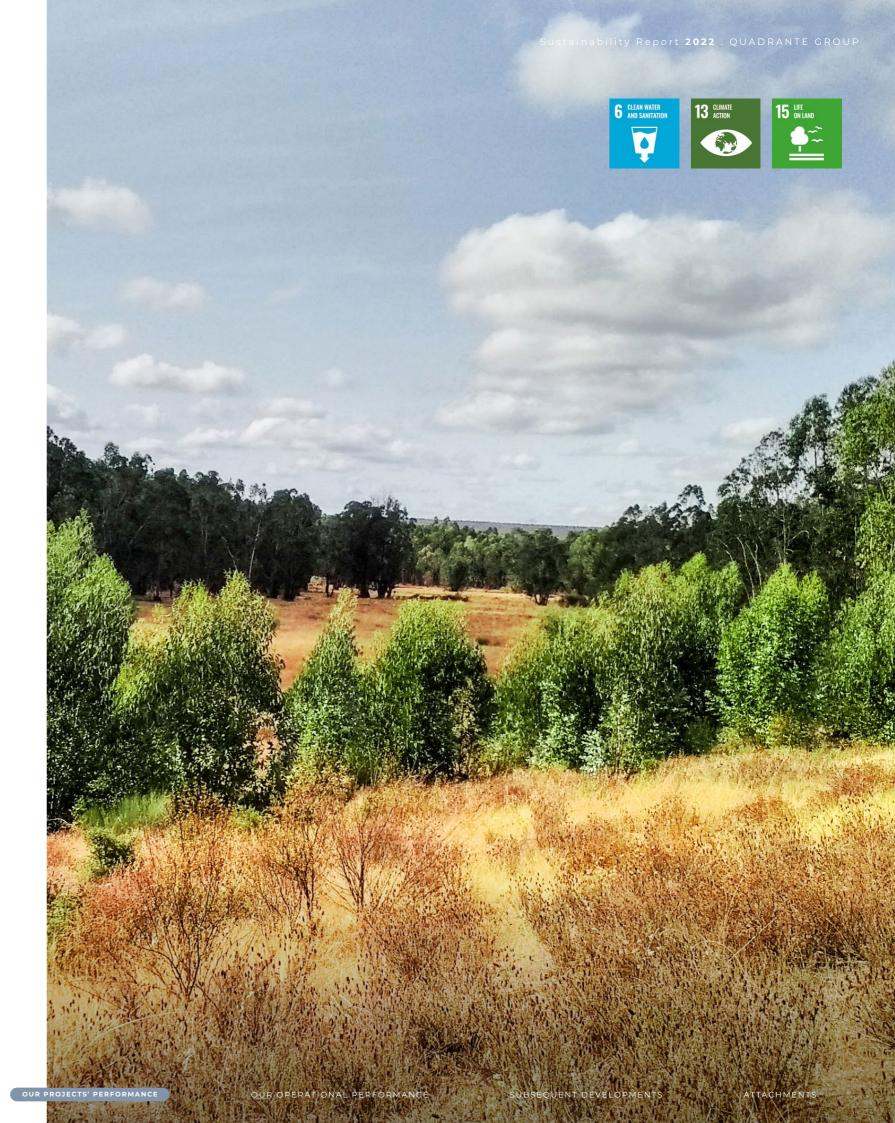




Biodiversity of **Forest Areas**

Pressure on Existing **Water Resources**

Carbon Sequestration Capacity



MORGAVEL PV PLANT | 48.9 MW

Country: Portugal Location: Southwest Region Client: RWE

CHALLENGE

The development of the Morgavel Solar Photovoltaic Park aims to support Portugal's goal of achieving carbon neutrality by 2050, as outlined in the Integrated National Energy and Climate Plan (PNEC 2030). Apart from this significant challenge, we also had to oversee the coordination between two contractors and their involvement in the PV Plant and Substation/OHL construction. Furthermore, we had to ensure a smooth connection between the plant and the power distribution grid while designing the plant's layout around the existing water lines.

PROPOSED SOLUTION

Our team of experts with extensive experience in solar photovoltaic projects and diverse backgrounds, including Civil and Electrical Engineers, and an HSE coordinator, conducted thorough project studies and supported the licensing process. We ensured strict control and monitoring of all construction works at the site while managing communication between all project stakeholders. Additionally, we helped obtain new permits and negotiated with contractors to reduce costs for additional work. Finally, we compiled a comprehensive list of lessons learned to help our clients improve their future projects and contracts.

CONTRIBUTION TO SUSTAINABILITY

The power plant will incorporate high-performance bifacial modules capable of absorbing solar radiation from both sides. The Morgavel photovoltaic plant will be able to supply the equivalent of approx. 42,000 Portuguese homes, more than enough to meet the entire domestic power consumption needs of the Municipality of Sines. To ensure a comprehensive approach to local biodiversity protection and enhancement, we prepared a plan for ecological continuity, which we articulated with the Institute for Nature Conservation and Forests (ICNF), to foster enhanced measures to minimise the project's environmental impact. Additionally, throughout the project's management, all documentation the site supervision team produced was digital. This digital approach promoted sustainability by reducing paper consumption, minimising time losses associated with information exchange, and increasing stakeholder involvement and productivity gains.

42,000

Renewable Energy Supply > **5900**FAMILIES


Meets Sine's Entire

Domestic Power Needs

- 12 878

tCO₂/ YEAR

GHG Emission Reduction





SUSTAINABILITY IN OUR OPERATIONS

Mindful of the responsibility we bear in society, we diligently strive to optimise and amplify the environmental, social, and economic benefits derived from our operations every single day.

Our resolute dedication to sustainability propels us to consistently reduce our environmental impact (Material Topics 8, 9, 10, and 15), elevate the well-being of our stakeholders (Material Topics 2, 3, 4, 5, 6), foster economic prosperity (Material Topic 1), advance digitalisation (Material Topic 16), and refine our corporate practices (Material Topics 3, 12, and 14). By proactively seeking ways to maximise positive impacts, we embrace our role as a catalyst for positive change, following Objectives 2 - Knowing and Acting on Our Carbon Footprint and 3 - Transparency and Performance Reporting. We prioritise managing our operational performance with a focus on five key sustainability pillars: Planet, People, Prosperity, Progress, and Probity.

As supporters of responsible transformation, we incorporate sustainable practices into our operations to foster a promising future.

PLANET

Ecological legacy is at the forefront of our environmental efforts, driving us to create a lasting positive impact on the planet. Through a series of well-defined strategies, we are committed to enhancing energy and water efficiency while adopting a conscious and responsible approach to resource consumption. As part of our sustainability goals, we have set and achieved the target of being carbon neutral in Scopes 1 and 2 by 2022. Our approach ensures that we are leaving behind a greener and healthier planet for coming generations and are committed to a sustainable future.

PEOPLE

At the core of our success lies our extraordinary employees, who truly set us apart. Embracing a Talent-Centric Vision, we prioritise the well-being and growth of our team members, fostering a positive work culture that supports their development. Our commitment is to offer an added value experience to our employees in which they can build and contribute to something special. Our Employee Experience, "Build something you will never forget," reflects the opportunity to be part of something greater, meaningful, and with a global impact.

PROSPERITY

As we continue to expand and develop our various Business Units, we forge stronger relationships with the people and institutions affected by our operations, creating a positive ripple effect within our spectrum of action. By optimising the economic benefits of our activities, we aim to contribute to the well-being and sustainable growth of the communities we serve. Our focus on economic prosperity goes hand in hand with our dedication to environmental and social responsibility, ensuring a holistic and balanced approach to our business endeavours.

PROGRESS

Sustainability and digitalisation are at the core of our organisation's growth and success, driving us towards a more impactful and efficient future. Our journey towards sustainability has been complemented by a digital evolution, where we embraced various digitalisation initiatives. These initiatives have not only enhanced our operational excellence but have also empowered our ongoing transformation, ensuring that we continue to thrive while making a meaningful difference in the lives of our stakeholders and the environment.

PROBITY

We are deeply committed to nurturing a culture of probity, characterised by strong moral principles, integrity, and honesty. Our unwavering commitment to high ethical standards and conducting business with integrity builds trust with our stakeholders and contributes to a more sustainable and trustworthy future. Through a commitment to corporate stewardship, our management approach is guided by a strong sense of responsibility, continuously evolving to make meaningful contributions towards more sustainable societies.

ATTACHMENTS

INTRODUCTION QUADRANTE AT A GLANCE SUSTAINABILITY AT QUADRANTE OUR PROJECTS' PERFORMANCE OUR OPERATIONAL PERFORMANCE

_

Because we profile the performance of our operations with what is ecologically friendly, we strive to manage our environmental footprint in an increasingly more sustainable manner.

ENVIRONMENTAL IMPACT

At QUADRANTE, we firmly uphold and abide by internationally recognised environmental principles as outlined in the United Nations' "Rio Declaration on Environment and Development", and this commitment permeates our daily operations. Within this comprehensive framework, our emphasis lies in the diligent application of the "Precautionary Principle." This guiding principle underscores the imperative of taking proactive measures in the face of potential environmental risks, even when scientific certainty is not absolute.

This dedication to environmental stewardship has propelled us to formulate and implement a series of strategic initiatives. These initiatives encompass a wide range of objectives, from optimising efficiency to endorsing responsible consumption of goods and services. We also champion the conscious and efficient use of materials while actively striving to curtail waste generation and pollution originating from our activities. Through the implementation of these initiatives, we are steadfast in our pursuit of sustainably managing and reducing our environmental footprint.

OUADRANTE AT A GLANCE

INTRODUCTION

ENVIRONMENTAL FOOTPRINT

We are dedicated to minimising the environmental impact of our operations, preserving resources through corporate initiatives and environmentally conscious practices. The environmental footprint highlighted in this document pertains to the areas where 93% of our employees and our design production units are concentrated, specifically our offices in Oporto, Lisbon, and São Paulo.

Building upon our initial Sustainability Report's footprint objectives, we have broadened the scope of our Environmental Footprint monitoring and reporting to encompass our São Paulo office in Brazil. This expansion has been driven by a significant 600% increase in the size of our design and production team in that location.

Furthermore, we have extended the scope of our Scope 3 GHG emissions analysis for our footprint by incorporating data related to home-to-work and work-to-home travel, both in Portugal and Brazil. As a result, we have diligently updated our Scope 3 emissions for the year 2021 to reflect these additions.

ENVIRONMENTAL MANAGEMENT

We effectively manage the environmental implications of our operations through the utilisation of our Quality and Environmental Management System (QEMS), which aligns with the ISO 14001 environmental management standard. This system is both certified and audited by an independent external body. The entities encompassed within this certification's scope consist of QUADRANTE Engenharia, PROCESL, ECOPROGRESSO, and QUADRANTE UK.

ENVIRONMENTAL COMPLIANCE

We conduct quarterly evaluations of our activities' adherence to legal standards within the parameters of our QEMS. These assessments are carried out using internal mechanisms. It is noteworthy that in the year 2022, we did not incur any fines or non-monetary sanctions due to any breaches of environmental laws or regulations.

2021 & 2022



QUADRANTE's Certifications

2021 & 2022



Fines or penalties for non-compliance

ATTACHMENTS

SUSTAINABILITY AT QUADRANTE OUR PROJECTS' PERFORMANCE OUR OPERATIONAL PERFORMANCE SUBSEQUENT DEVELOPMENTS

MANAGING OUR ENVIRONMENTAL FOOTPRINT IN A DYNAMIC LANDSCAPE

Quadrante's commitment to sustainability remains steadfast even in the face of new and unforeseen challenges.

→ 2021: NAVIGATING UNIQUE

CHALLENGES

The year 2021 was marked by the global pandemic, which led to widespread lock-downs and disruptions across our operational geographies. The resultant irregularities in our environmental footprint were a direct consequence of these exceptional circumstances. Notably, Portugal, housing 95% of our workforce, faced approximately 220 days of severe restrictions during this period.

During the pandemic's height, Quadrante experienced a significant reduction in energy and water consumption, as remote work became the norm. However, we recognised that this dip was not a permanent shift in our operations but rather a temporary anomaly.









▶ 2022: RESILIENCE AND REBOUND

As the world gradually recovered, Quadrante's workforce returned to our offices, bringing with them a return to our normal operational rhythms. The end of pandemic restrictions heralded an expected surge in energy and greenhouse gas (GHG) emissions from increased office and travel activities.

» EXPANDING HORIZONS RESPONSIBLY

Quadrante's Strategic Plan for 2021-25 laid the foundation for our expansionist approach to business management. Our team grew by 35% and 37% in 2021 and 2022 respectively, leading to a parallel expansion of office spaces by approximately 101%. This growth was particularly pronounced in our Porto and São Paulo offices.

» BUILDING SUSTAINABLE FOUNDATIONS

In São Paulo, Quadrante embraced sustainability in our office relocation, opting for an environmentally friendly building with LEED-ND, AQUA-HQE, and Climate+ certifications. This choice underlines our dedication to minimising our ecological footprint even as we expand our physical presence.

» MANAGING FLEET AND BUSINESS TRAVEL

Driven by the expansion of our team and the growth of our Construction Management and Supervision Business Unit, we saw a parallel expansion in our corporate fleet. This deliberate enlargement aimed to bolster the efficiency of daily operations and our construction site supervision efforts. However, even in the face of this expansion, our commitment to mitigating the environmental footprint of our fleet remained resolute.

» BROADENED FOOTPRINT SCOPE

In 2022, we took a significant step forward by broadening the scope of our Environmental Footprint monitoring and reporting, encompassing our São Paulo office in Brazil.

» SCOPE 3 GHG EMISSIONS ANALYSIS

Moreover, we extended the scope of our Scope 3 GHG emissions analysis for our footprint. This expansion incorporated data related to home-to-work and work-to-home travel, both in Portugal and Brazil. By encompassing these previously unaccounted-for aspects, we gained a more holistic understanding of our footprint.

Pioneering Change: 2022 Sustainability Initiatives

Throughout 2022, Quadrante remained proactive in mitigating its environmental footprint. New measures were implemented:

- » Resource Efficiency: We actively pursued resource-efficient practices to specifically optimise energy usage and HVAC efficiency within our expanding offices.
- » Green Energy: Quadrante adopted green energy sources where possible, reducing our carbon footprint while contributing to the transition to renewable energy.
- » Corporate Fleet Management: Our growing fleet was managed with a focus on fuel efficiency and emission reduction, and a new corporate fleet policy was introduced favouring the acquisition of electric and hybrid vehicles.
- » Business Travel Strategies: Anticipating increased travel with the easing of restrictions, we developed strategies to minimise the impact of our business-related journeys, by introducing a new travel policy, and focusing on the expansion of digital meetings and interactions.
- » Becoming Climate Neutral: we have successfully compensated for 95 tCO $_2$ e of our GHG emissions, achieving Climate Neutrality in Scopes 1 and 2.

OUR OPERATIONAL PERFORMANCE

ENERGY USE

UNDERSTANDING OUR ENERGY

INTERACTION

At Quadrante, our operational focus centres on office production work, a core pillar reinforced by indispensable business travel, where energy assumes a pivotal role. We recognise the profound impact of energy in fuelling our activities. It permeates every facet of our operations, from illuminating our workspaces to powering essential emergency generators and propelling our diverse vehicle fleet.

EMPOWERING ENERGY EFFICIENCY

Driven by our commitment to sustainability, we've embarked on a journey to enhance energy efficiency across our operational canvas. Rooted in this guiding principle, we've taken a holistic approach that encompasses a range of transformative actions. We've seamlessly transitioned our lighting paradigm in our Lisbon office, bidding farewell to fluorescent tubes and ushering in the era of LED lights. In tandem, we've introduced advanced controls and timers that orchestrate lighting and HVAC operations, harmonising functionality with efficiency. We have also selectively reviewed existing shading systems, ensuring their alignment with our energy-conscious agenda. Our commitment to energy

efficiency has also reverberated in our expansion endeavours in OPOR-TO, where we instated similar energy efficiency initiatives and eliminated indirect lighting systems.

LOOKING BEYOND EFFICIENCY

Our commitment to green energy stands as a testament to our resolute environmental stewardship when considering energy. In contracts where we possess full ownership, we've exclusively chosen the path of green energy adoption for both our Porto and Lisbon offices. In 2022 we have additionally introduced a new corporate fleet policy that favours the acquisition of electric and hybrid over less environmentally friendly combustion engine vehicles., and was complemented by our new travel policy.

A LOOK AT 2022 ENERGY

CONSUMPTION

In 2022, our energy consumption totalled around 2,084 GJ, encompassing electricity, heating and cooling power, as well as fuel consumption. While a direct year-to-year comparison requires nuanced consideration due to the expanded scope of our footprint, this energy consumption indicates a significant 165% increase

when compared to the 2021 consumption of 1,263 GJ. Throughout 2022, our Oporto, Lisbon, and São Paulo offices collectively consumed around 318 MWh of electricity (equivalent to 1,143 GJ). This electricity consumption marks a substantial 148% increase compared to the 2021 consumption of 215 MWh. Our fleet vehicles accounted for an approximate fuel consumption of 941 GJ in 2022. This figure demonstrates a noteworthy 192% increase in comparison to the 2021 consumption (490 GJ). It's important to note that we registered zero consumption from our emergency generators during this period.

BALANCING GROWTH

AND RESPONSIBILITY

As previously mentioned, with the easing of the pandemic's impact, our office activities experienced a robust expansion of at least 90% in 2022. This notable growth was further mirrored by a substantial 101% increase in our operational office area, harmoniously accompanied by a 37% expansion of our team. Simultaneously, our vehicle fleet covered an impressive 96% more kilometres than the preceding year. Despite these notable advancements, the overall energy intensity for 2022 saw a relatively moderate increase of 23% compared to the previous year, amounting to an average of 6.97 GJ per employee.

2021 2022 Total Energy 1,263 Consumption Energy 5.69 Intensity GJ/employee.year 0.94 Energy Intensity

PROGRESS IN ENERGY MANAGEMENT

Similarly, despite a 96% increase in travel distance in 2022 compared to 2021 and the expansion of our vehicle fleet, we improved travel efficiency by 2%, reducing energy consumption from 2.14 MJ/km in 2021 to 2.10 MJ/km in 2022.

OUR OPERATIONAL PERFORMANCE SUBSEQUENT DEVELOPMENTS

WATER USE

→ UNDERSTANDING OUR WATER INTERACTION

Our operations are centred around office work, where our main engagement with water occurs within the pantry and sanitary facilities of our office spaces. Over time, a concerted effort has been made to cultivate awareness among our workforce. This includes promoting effective practices that encourage prudent water usage and contribute to a reduction in water consumption across our offices.

→ A LOOK AT 2022 WATER CONSUMPTION

During the year 2022, our Oporto, Lisbon, and São Paulo offices collectively consumed approximately 1,513 m³ of potable water, procured from external sources, particularly municipal water suppliers. While the direct comparison of figures is nuanced due to the broadened scope of our footprint, this water usage signifies a substantial 171% increase compared to the 2021 consumption of 886 m³.

▶ BALANCING GROWTH AND RESPONSIBILITY

Signifying a step toward normalcy as the pandemic's grip lessened, our office activities expanded by at least 90%. This expansion was accompanied by a noteworthy 101% increase in our operational office area, aligned with a 37% increase of our team. Despite these developments, our water intensity in 2022 exhibited a relatively modest uptick of 27% compared to the previous year, translating to 5.06 m³ per employee.

	2021	2022			
Total Water Consumption	886 m³		1,513 m ³		
Water	3.99		5.06		
Intensity	m³/employee.year		m³/employee.year		
Water	560		660		
Intensity	I/m².year		I/m².year		

PROGRESS IN WATER MANAGEMENT

The lifting of pandemic-related restrictions, a substantial reduction in remote work in favour of office work, and an expansion of our overall office space led to a 27% increase in our water intensity, from 3.99 to 5.06 m³, employee.year.

However, a more nuanced perspective emerges when evaluating water efficiency. Considering water consumption per square meter of office space, a commendable reduction of 15% was identified for 2022 compared to the preceding year. This nuanced analysis underscores our commitment to achieving an equilibrium between expansion and responsible resource utilisation. Our offices' water intensity rose by 27% despite a 37% team growth and a 90% boost in office activity compared to 2021.

Our diligent approach to water management, primarily focused on pantry and sanitary facilities, exemplifies our commitment to responsible consumption. The trend in our 2022 water usage, influenced by office expansion and a return to normal operations, highlights our dedication to raising employee awareness and implementing strategic measures. This aligns our ecological impact with our pledge to sustainable growth.

INTRODUCTION QUADRANTE AT A GLANCE SUSTAINABILITY AT QUADRANTE OUR PROJECTS' PERFORMANCE OUR OPERATIONAL PERFORMANCE SUBSEQUENT DEVELOPMENTS ATTAC

GREENHOUSE GAS EMISSIONS

UNDERSTANDING

OUR GHG INTERACTION

Our approach to understanding and reporting our carbon footprint follows the Greenhouse Gas Protocol (GHGP), monitoring emissions that arise from our operations. Our primary sources of emissions result from vehicle fleet fuel, office energy consumption, business travel, as well as emissions tied to paper lifecycle, water supply, and waste management.

BROADENING THE

SCOPE OF OUR FOOTPRINT

In 2022, we extended our environmental monitoring to include our São Paulo office, further broadening our Scope 3 GHG emissions analysis to cover home-to-work and work-to-home commuting in Portugal and Brazil. This scope expansion in other indirect GHG emissions led us to recalculate our 2021 Scope 3 GHG Emissions, adding 93.72 tCO₂e to the original calculation, totalling 301.71 tCO₂e.

A LOOK AT 2022

GHG EMISSIONS

In 2022, QUADRANTE's total CO₂ emissions reached 686.16 tCO₂e, mainly from our key office locations in Oporto, Lisbon, and São Paulo. Scope 1 emissions stood at 66.02 tCO₂e, originating from vehicle fleet fuel usage. Scope 2 emissions of 28.10 tCO₂e resulted from office energy consumption. Scope 3 emissions contributed 592.03 tCO₂e, encompassing business travel, home-work-home commuting, water and paper usage, as well as waste management.

BALANCING GROWTH AND RESPONSIBILITY

INTRODUCTION

As the pandemic's grip waned, our office activities expanded by 90%, matched by a significant 101% growth in our operational office area and a 37% team expansion. Simultaneously, business-related travel surged by 90%, combining business travel and commuting. Despite these shifts, our 2022 carbon intensity increased by a modest 34% compared to 2021, reaching 2.29 tCO₂e per employee per year.

OUADRANTE AT A GLANCE

DISTRIBUTION OF SCOPE 3 EMISSIONS

SUSTAINABILITY AT QUADRANTE

BY ACTIVITY



2021 2022 Scope 1 GHG 36.36 66.02 **Emissions** Scope 2 GHG 41.31 **Emissions** Scope 3 GHG 301.71 592.03 Emissions Total GHG 686.16 379.38 **Emissions** Total Carbon Intensity

PROGRESS IN CARBON MANAGEMENT

The lifting of pandemic restrictions, a significant shift from remote to office work, expansion of our overall office space, and a return to regular corporate travel and home-work-home commuting resulted in a 34% rise in our carbon intensity, from 1.71 to 2.29 tCO₂e/employee.year. Notably, travel-related activities (considering Scopes 1 and 2), which surged by 117% compared to 2021, accounted for a staggering 93% of our total carbon footprint in 2022.

A significant achievement in our carbon footprint management journey was the 32% reduction in Scope 2 emissions. This accomplishment is even more remarkable considering our operational office area's substantial 101% expansion and a 37% increase in our team. Our commitment to resource-efficient practices that optimise energy consumption and enhance HVAC efficiency, and our steadfast adoption of green energy procurement played a crucial role in achieving this milestone.

Despite an 82% increase in Scope 1 emissions linked to a 96% rise in travelled kilometres, our new corporate fleet policy played a pivotal role in achieving a travel efficiency of 147 g/km within our vehicle fleet, representing a 7% reduction compared to 2021 metrics.

Expanding the scope of our other indirect GHG emissions impacted our footprint, as approximately 43% of our 2022 Scope 3 emissions corresponded to home-work-home commuting. Secondly, despite a 90% increase in Scope 3 GHG emissions related to a 121% surge in travelled kilometres, our travel policy helped us achieve a travel efficiency of 174 g/km in business-related travel, a 13% decrease over 2021.

SUBSEQUENT DEVELOPMENTS

ATTACHMENTS

OUR PROJECTS' PERFORMANCE OUR OPERATIONAL PERFORMANCE

We are proud to announce the successful achievement of Objective 2 of our Sustainability Commitment, attaining Climate Neutrality in Scopes 1 and 2 by compensating for 95 tCO₂e of our GHG emissions.

After determining our 2022 Scope 1 and 2 GHG emissions, we identified a selection of global project bundles that aligned with the regions where we operate and Quadrante's activities. Through an initial screening, we pinpointed projects resonating with our goals. Following this, we engaged our employees in the decision-making process and collectively chose a project bundle to offset our GHG emissions. The selected bundle consists of an 85/15 split of Verified Emission Reductions (VERs), contributing to renewable energy production (Dayingjiang-3 Hydropower Project - Phases 1 & 2) and providing safe water to local communities (Improved Kitchen Regimes in Manica Province – Mozambique Safe Water Project). This process ensures that our emissions are effectively balanced by supporting initiatives that align with our values.





OUR PEOPLE

At Quadrante, we embrace a talent-centric vision, actively contributing to the transition towards more sustainable societies by providing our employees with transformative and enriching experiences.

We empower our team members to make a positive impact in their communities and beyond, challenging them to find a greater purpose in their work. We create working environments that foster personal and professional growth throughout all stages of the employee lifecycle, allowing them to achieve personal and professional goals in a mutually beneficial relationship. By offering these enriching experiences, we cultivate a workforce dedicated not only to individual and organisational goals but also driven to create a lasting positive influence on the world around us.

Continuing the company's expansion we increased our team by 37% compared to the previous year (with 143 new employee hires). This growth was further supported by the expansion of our presence in both Brazil and Romania. Our team comprises 321 highly qualified and motivated professionals who, in their day-to-day, make a difference across the spectrum of functions in which they operate, namely management (32%),

design and consulting (54%), and support activities (14%).

We are proud to combine more than 20 years of experience in Engineering, Architecture, Environmental and Sustainability projects, and respective consulting services with the dynamism of a young, innovative and professionally ambitious work environment in which 48% of our employees are under 35 years of age. While the male gender still prevails at 68%, we are making strides in gender diversity, reaching 36% female representation, a leading figure in our industry.

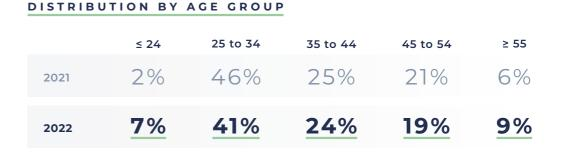
Our team is organised across different geographical spheres, covering Europe, Africa, and Latin America, with a presence in 13 offices across 12 countries. This global reach enables us to operate in diverse world markets. While experiencing significant growth in 2022, particularly through Brazil and Romania in the South American and European geographies, Portugal remains our primary production centre, as Europe

continues to house the majority of our employees.

In line with our new Strategic Plan for 2021-25, we have implemented a person-centric talent management strategy. This approach involved redefining our employee value proposition to focus on transforming our employees' work experience. Our strategy revolves around three key pillars: attraction, development, and retention, all aimed at creating a rewarding and fulfilling journey for our team members.

Committed to perpetually enhancing our strategies for attracting and retaining talent, we take great satisfaction in our ethical approach. Beyond the confines of gender, sexual orientation, religion, or societal norms, our unwavering focus rests solely on each person. True inclusion and diversity flourish when differences are embraced. This is what we stand for! At Quadrante everyone can have their own place and be at their natural best.

EMPLOYEES		DISTRIBU	TION BY	GENDER
	ŸŶŸ		Ş	ŷ
2021	235	2021	32 9	% 68
2022	321	2022	36	% <u>64</u>



	Europe	South America	Africa
2021	95%	2%	3%
2022	88%	11%	1%

NEW H	IRES	LEAVERS					
2021	109	2021	51				
2022	162	2022	<u>76</u>				

ATTACHMENTS

OUR OPERATIONAL PERFORMANCE SUBSEQUENT DEVELOPMENTS

GEOGRAPHICAL DISTRIBUTION

OUR WORK-LIFE BALANCE

As an organisation, we deeply value the significance of balance as a fundamental aspect of our commitment to promoting the overall well-being and productivity of our employees.

We understand that achieving a healthy equilibrium between work responsibilities and personal life is essential for fostering a positive and sustainable work environment. By providing flexible work arrangements, encouraging time off for personal pursuits, and fostering a supportive work culture, we aim to create an environment where our employees can thrive both professionally and personally. We understand that a balanced and fulfilling work-life experience contributes to the long-term success and sustainability of our organisation.

With unwavering focus on employee satisfaction and personal and professional growth, Quadrante has been implementing a comprehensive range of people-centred initiatives. These initiatives include:

the 4.5 workweek with Friday afternoons off;

INTRODUCTION

- \cdot the Family Day, an afternoon full of activities for our employees' kids;
- the Dayout, a day out of the office filled with fun activities to foster connections between employees, share company results, and create lasting memories;
- the 2Gether, a day dedicated to team-building activities and spending quality time with teammates and colleagues.

We recognise the significant role work plays in everyone's lives, influencing various aspects of our well-being and broader environment. Therefore, fostering a healthy culture and bridging gaps are crucial for creating a positive and inclusive workplace. At Quadrante, we value each individual and strive to nurture a harmonious and respectful work environment where everyone can thrive and contribute to a better world. At the heart of it all, we are all human.

4.5 WORKWEEK



DAYOUT



FAMILY DAY



2 G E T H E R



SUBSEQUENT DEVELOPMENTS

ATTACHMENTS

QUADRANTE AT A GLANCE SUSTAINABILITY AT QUADRANTE OUR PROJECTS' PERFORMANCE OUR OPERATIONAL PERFORMA

OUR OCCUPATIONAL HEALTH AND SAFETY APPROACH

At QUADRANTE, our approach to occupational health and safety is rooted in the creation of a comprehensive framework that prioritises the well-being, comfort, hygiene, and safety of our employees, as well as all individuals potentially affected by our operations.

At QUADRANTE, we are acutely aware of the impacts of our activities and, as a result, prioritise the provision of proper health and safety conditions for our employees. By fostering a culture of safety and well-being, we aim to provide a secure and conducive environment where everyone can thrive and contribute to our shared success. We are resolute in achieving this objective by diligently adhering to occupational medicine obligations, assigning clear corporate responsibilities, conducting comprehensive hazard assessments, implementing robust accident investigation and reporting procedures, providing health and safety training, conducting regular workplace inspections, and effectively communicating health and safety issues and procedures to all our employees.

In this context, we have implemented a Health and Safety Toolkit, as well as an internal Health and Safety Management System, with embedded emergency management protocol to prevent injuries, or damages to the environment. Our

Health and Safety Toolkit, which applies to all Quadrant Group companies and, therefore, to all our operational activities, considers local adaptations if necessary. It comprises our Occupational Health and Safety Policy, an Injury and Disease Prevention Program, a Risk Prevention Strategy and Plan, and an Emergency Plan and Toolbox.

Furthermore, we extend health insurance coverage to 81% of our employees through their enrollment in QUADRANTE's corporate health insurance plan, offered in collaboration with a trusted partner. Our partner, along with health service providers, handles our employees' health data, which is kept confidential and not disclosed to QUADRANTE, in accordance with the Portuguese General Data Protection Regulation (RGPD). Specific programs provide coverage for 16% of our employees in compliance with the different labour laws of the countries where they operate. In addition, our CMS team members assigned to specific construction sites (3% of our employees),

with contracts associated with the construction period, have health and safety contractual clauses tailored to the scope of their responsibilities and the duration of their work.

We consistently invest in enhancing our office spaces because we care about providing the best working conditions for our employees. In 2022, we introduced new initiatives in our Lisbon office to enhance visual comfort and energy efficiency. Additionally, we expanded our offices in Oporto and Lisbon, ensuring the proper measures for the well-being and enhanced comfort of our employees.

During 2022, we leveraged our biweekly sustainability news brief to actively engage our stakeholders in adopting healthier lifestyles and encourage employees to prioritise regular physical activity. By promoting a positive and thriving work culture, we are dedicated to enhancing the overall well-being of our team members and fostering a supportive environment for their health and fitness goals.



EMPLOYEES

WITH ACCESS TO CORPORATE HEALTH INSURANCE

ATTACHMENTS

SUBSEQUENT DEVELOPMENTS

OUR FOCUS ON CAREER DEVELOPMENT

Career and Training are two fundamental pillars of action driving the success of QUADRANTE's commitment to an effective and supportive Development Culture.

By prioritising career growth and providing comprehensive training opportunities, we empower our employees to reach their full potential and achieve professional excellence. These pillars form the foundation of our organisational culture, fostering a dynamic and supportive environment where continuous learning and development are embraced. Through our unwavering dedication to nurturing talent and skills, we strengthen our collective capabilities, ensuring lasting success and a sustainable future for our organisation.

At Quadrante, we are proud to have an extraordinary team of individuals whom we constantly encourage to grow. We are committed to providing them with ample career development opportunities that align with their professional aspirations and lead to a sense of fulfilment while unleashing their full potential. Our focus is on transparency, clarity, aligning expectations, and objectivity, which enables us to offer new ave-

nues for career advancement. Our value proposition stands out by providing effective differentiation in the development of our employees.

Our employees actively participated in a total of 41 distinct training sessions in 2022 (a 10% increase over 2021). These sessions covered a diverse range of topics, including new technologies, software skills, languages, sustainability, management, and training in engineering and architecture. We are dedicated to empowering our team with the necessary skills and knowledge to excel in their roles and contribute to the growth of our organisation.

In 2022, we proudly launched a dedicated Sustainability Training Program, which involved training focal points in each of our design and support teams to serve as ambassadors for fostering a sustainability culture throughout our work environment. The program consisted of initial and intermediate training modules, ad-

dressing essential sustainability concepts and strategies intricately linked to our Core and Complementary SDGs. Through this initiative, we aim to deepen our employees' understanding of sustainability principles and empower them to integrate sustainable practices into their daily work. We further use our biweekly sustainability news brief to engage a wider internal audience and effectively communicate sustainability-focused themes, encouraging our employees to participate in our sustainability initiative through self-learning.

By expanding our Sustainability Training Program with an advanced module, we aim to offer a more hands-on experience, enabling our employees to actively engage with sustainability practices and initiatives. Additionally, we are committed to investing in new training opportunities to further enhance our employees' skills and capabilities. Currently, we are developing a more robust employee training program, structured around distinct learning cycles, to foster an authentic culture of development and innovation.

OVERALL TRAINING INITIATIVES



SUSTAINABILITY TRAINING



SUSTAINABILITY BRIEF



INTRODUCTION QUADRANTE AT A GLANCE SUSTAINABILITY AT QUADRANTE OUR PROJECTS' PERFORMANCE OUR OPERATIONAL PERFORMANCE SUBSEQUENT DEVELOPMENTS ATTACHMENTS

OUR 5Q TALENTS

The 5QTalents Model is the global leadership and career progression framework we developed to help our people thrive. We expect it to unlock the full potential of our people enabling their development and progression.

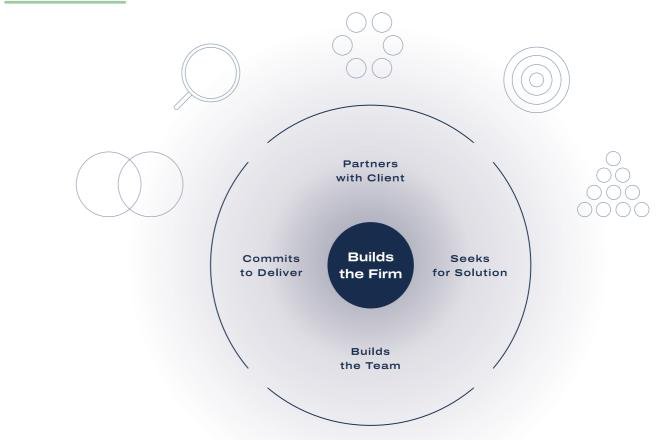
The 5QTalents Model is the framework we developed to guide our people's working experience in Quadrante, assisting our employee's skills development to be ready for any challenge. It represents a cornerstone to support all Talent Strategy and organisational transformation, leveraging the Quadrante working experience from the inside out.

This model is the key to better developing our human capital to achieve our strategic business goals. Every talent within this model plays a crucial role in helping Quadrante attain its goals and enhancing the management and development of our human capital. We want to prepare and form the best workforce, making our people stand out in the market. For that, we must lead by example, creating inspiring and visionary leaders with

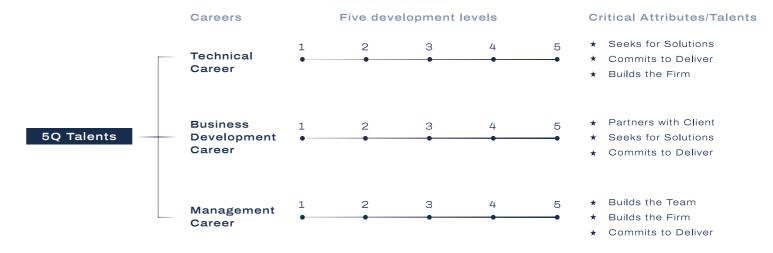
significant management assets and a pinch of audacity, representing the wide range of skills that feed up this model.

This model also represents the future need for skills diversity that can be grouped and encouraged as each different career path available in the company. There's more than one way to succeed professionally. Thus, everyone can follow their passion and trace their route. We are committed to enriching our employee's career experiences with exposure to different contexts, projects and roles rotation, so they can develop new skills and evolve to the next stage. Quadrante career progression is not a journey with a winning post. It is a journey of continuous learning and evolution where the sky can be the limit.

5Q TALENTS



CAREER PATH



INTRODUCTION QUADRANTE AT A GLANCE SUSTAINABILITY AT QUADRANTE OUR PROJECTS' PERFORMANCE OUR OPERATIONAL PERFORMANCE SUBSEQUENT DEVELOPMENTS ATTACHMENTS

OUR EMPLOYEES' PERFORMANCE

At QUADRANTE, we firmly believe that performance serves as the cornerstone of our commitment to fostering a Development Culture and driving success.

With a strong emphasis on individual and collective performance, we empower our team members to excel, continuously improve, and contribute to the advancement of our organisational goals. Our focus on performance is rooted in QUADRANTE's 5Q Talents, forming the bedrock of a thriving and dynamic work environment, where growth, innovation, and excellence are nurtured.

Recognising that our people are our greatest asset, we are proud to have an exceptional and skilled team that consistently conquers daily challenges. We foster autonomy, dedication, and teamwork, placing a strong emphasis on performance recognition and rewarding those who contribute to our growth. Our employee performance assessments provide valuable insights into individual and collective efforts, enabling us to recognise and reward exceptional performance while identifying areas for further development. By fostering a culture of accountability and continuous improvement, we empower our employees to actively contribute to our sustainability objectives, ensuring lasting positive impacts on both our organisation and the world around us.

In 2022, we ensured the possibility of rewarding the contribution of 77% our employees to QUA-DRANTE's overall performance through our performance assessment system. This represents a slight decrease of 3% compared to 2021, primarily due to the higher number of employees hired after August 31st, 2022. At QUADRANTE, we conduct performance assessments exclusively for employees who joined the Group before August 31st of the reporting year.

As a testament to our commitment to recognising excellence, we have implemented a total of 22% salary increases over the past two years (2021 and 2022) and equally distributed €0.82 million in bonuses among our team members. In 2022 alone, we distributed a total of €0.45 million in bonuses to our employees. These efforts reflect our dedication to creating a work environment that fosters growth, engagement, and recognition, ensuring our team members' continued commitment and contributions to our shared success. These efforts reflect our dedication to creating a work environment that fosters growth, engagement, and recognition, ensuring our team members' continued commitment and contributions to our shared success.

EVALUATION RATE

80% . 77%

2021

2022

TO OUR EMPLOYEES

=0.37

√ • €0.45M

2021

2022

INTRODUCTION QUADRANTE AT A GLANCE SUSTAINABILITY AT QUADRANTE OUR PROJECTS' PERFORMANCE OUR OPERATIONAL PERFORMANCE SUBSEQUENT DEVELOPMENTS ATTACHMENTS

ECONOMIC PROSPERITY

Our focus on economic prosperity goes hand in hand with our dedication to environmental and social responsibility, ensuring a holistic and balanced approach to our business endeavours.

Aligned with the expansive goals of our 2021-25 Strategic Plan, the growth across all our business sectors has broadened our horizons and deepened our connections with the individuals and entities influenced by our multifaceted activities. Our economic journey is intricately woven into an ecosystem encompassing our employees, suppliers, public institutions, education and social service networks, and innovation and technological development hubs.

As a testament to our concerted efforts and strategic vision, 2022 marked a remarkable organic growth in all areas of the Group's business. Ongoing and newly initiated medium to large-scale projects, supported by expanding our internal production teams' personnel and expertise, propelled this growth tendency. Furthermore, we reinforced our international presence by expanding our

production teams in crucial hubs like Brazil and Romania.

Consequently, in 2022 we witnessed a surge in our turnover, soaring by approximately 49%, with a well-balanced distribution spanning diverse business segments. Investments and operational enhancements to foster future growth underpinned this remarkable achievement. Our 2022 amplified turnover fortified the equitable distribution of economic value among pivotal stakeholders in QUAD-RANTE's value chain and enabled investments considering the Group's future expansion.

The 2022 allocation of resources reflected our commitment to various fronts. Notably, allocating €7.21 million to our dedicated employees and €14.44 million in intermediary distributions to our suppliers and partners underscores our commitment to collaborative growth. Additionally, our contribution of €1.75 million to the State exemplifies our dedication to contributing to the collective wel-

Our relentless pursuit of economic prosperity is intrinsically tied to our unwavering dedication to environmental and social responsibility. By harmonising the economic benefits of our endeavours with sustainable practices, we strive to foster the well-being and enduring growth of our stakeholders and the communities we are privileged to serve. This holistic approach encapsulates our ethos - a commitment to shaping a thriving future for all.

OUR PROJECTS' PERFORMANCE

GLOBAL OPERATIONS

	Employees	Developed Projects	Sales and Services Rendered
2021	235	500	€18.65M
2022	321	545	€27.79M

DISTRIBUTED VALUE

	Employees	Third Parties	State
2021	€4.90M	€8.88M	€1.25M
2022	€7.21M	€14.44M	€1.75M

CONTRIBUTION BY BUSINESS UNIT

	2021		2022
Special Projects	18.9%	•	13.6%
Transport Infrastructure	25.3%	•	30.4%
Energy and Industry	17.7%	•	15.8%
Buildings and Urban Development	16.7%	•	15.9%
Waste and Water Utilities	8.2%	•	7.3 %
Environment	7.8%	•	11.0%
Construction Management and Supervision	5.4%	•	6.2 %

DIGITAL EVOLUTION

OPERATIONAL INNOVATION AND DIGITALISATION

At Quadrante, we deeply recognise the crucial role of sustainability and digitalisation in steering our operational transformation, optimising efficiency, and fostering a culture of innovation within our organisation. Sustainability and digitalisation are fundamental pillars that underpin our journey towards continued growth, operational excellence, and positive impact within our organisation. Thus, in 2022, we achieved important milestones in our journey towards corporate sustainability, leading to the successful completion of several digitalisation initiatives.

One of our achievements was the implementation of XRT, a unified treasury management system. This platform enables us to optimise our treasury operations, leading to improved financial control and strategic decision-making. Additionally, the successful deployment of PMIS, our Project Management Information System, previously mentioned in the section Our Projects' Performance, allowed us to streamline project management processes, enhancing project execution and delivery. Another notable accomplishment was the development of the Project Manager App. This innovative application streamlined administrative and financial processes, simplifying workflows and reducing manual effort, empowering our teams to work more efficiently and collaboratively.

In our commitment to continuous improvement, we also made significant progress in process automation. The ongoing Robot project focuses on automating administrative and financial tasks, resulting in increased productivity and resource optimisation. Furthermore, our Analytics project is currently in progress, with a focus on automating reports and dashboards to facilitate data-driven decision-making to bolster our environmental, social, and governance (ESG) processes.

Looking beyond 2022, we have exciting initiatives on the horizon. One of our key projects is the Automation of Contracts for Partners. This undertaking aims to streamline contract management by introducing automatic contract printing via our ERP system, incorporating digital signatures, and facilitating email delivery to recipients. This initiative will not only expedite contract processes but also enhance transparency and accuracy.

Additionally, we are developing a new Partner Portal to improve communication and collaboration with our valued partners. The portal will enable vendor qualification, smooth submission of purchase orders, sharing of billing codes, and streamlined receipt of invoices. By providing a centralised platform for partner interactions, we aim to foster strong partnerships and promote sustainable practices across our supply chain.

These initiatives exemplify our dedication to leveraging technology and innovative solutions to drive positive change and achieve our sustainability objectives. Through ongoing commitment to operational excellence and sustainable practices, we continue to build a more resilient and responsible organisation for a better future.

ROPERATIONAL PERFORMANCE SUBSEQUENT DEVELOPMENTS ATTACHMENTS

CORPORATE STEWARDSHIP

ETHICAL VALUES AND STANDARDS

Our commitment to transparency, integrity, and ethical practices guides every aspect of our operations, project design and consulting, enabling us to build lasting relationships based on confidence and reliability, while contributing to a better world.

A steadfast dedication to our core values fuels our efforts to cultivate trust among our diverse stakeholders. We are additionally driven by a deep commitment to align our activities and operations with the objectives of the United Nations Sustainable Development Goals (UN SDGs).











INTRODUCTION



















BUSINESS ETHICS AND CONDUCT

At QUADRANTE, we emphasise the significance of individual behaviours in upholding our integrity, regardless of corporate or personal pressures. We expect our employees, business partners, and suppliers to align with our values and demonstrate responsibility in their actions and interventions. Our Code of Ethics and Conduct serves as a guiding document, promoting high ethical standards and encouraging exemplary attitudes and behaviours among all stakeholders. We prioritise a collective commitment to ethical business practices, ensuring our values are lived and upheld throughout our organisation and beyond. We communicate our Code of Ethics and Conduct through brochures, our intranet, and other corporative initiatives.

02

SOCIOENVIRONMENTAL STEWARDSHIP

Aware of the impacts of our activity, both for our customers and society in general, we respect and follow internationally recognised environmental principles in our projects and operations, observing the precautionary principle introduced by the UN in the Rio Declaration on Environment and Development. In this way, we seek to adopt the best environmental practices, designing Infrastructure and buildings that promote a more rational and efficient use of resources, anticipating and adopting all measures at our disposal to prevent environmental degradation, especially in the absence of absolute scientific certainty. Our Sustainability Policy encapsulates our commitment to ecological responsibility and sustainability, and is communicated to all our stakeholders.

OUR PROJECTS' PERFORMANCE

CORPORATE STEWARDSHIP

HUMAN RIGHTS AND WELFARE

In our organisation, we firmly believe that respecting freedom, democracy, and human rights is fundamental to our business activities. Our Corporate and Social Responsibility Principles, along with our Code of Ethics and Conduct, Anti-Corruption and Bribery Policy, Diversity and Inclusion Policy, Living Wage Policy, Slavery and Human Trafficking Statement, and Risk Prevention Policy, emphasise the protection of human rights as outlined by the UN International Bill of Human Rights, employees' rights as framed by the ILO Declaration on Fundamental Principles and Rights at Work, and adherence to the OECD Guidelines for Multinational Enterprises. Our commitment to promoting and upholding critical values is reflected in these policies and guidelines, encompassing all aspects of our operations, and addressing key themes such as: child labour, wages and benefits, working hours, welfare, modern slavery eradication, ethical recruitment, freedom of association, non-discrimination and harassment, women's rights, diversity, equity, and inclusion.

















O4 RESPONSIBILITY AND ACCOUNTABILITY

At QUADRANTE, our CEO takes full responsibility for the implementation and maintenance of these policies. Our dedicated Sustainability Manager oversees all environmental and sustainability matters, while our Human Resources Director is dedicated to addressing social, human rights, and welfare themes. Lastly, our Head of Legal and Compliance ensures that all corporate compliance, business ethics, and legal issues are appropriately addressed.



WHISTLEBLOWING

Through our Whistleblowing Channel, we provide a complaints or grievance procedure mechanism. This system addresses and responds to complaints related to human rights and well-being, environment and sustainability, and corruption, anticompetition, criminal offenses, or unethical business practices. All information provided, including the identity of the reporter and any subsequent internal investigation, is treated as strictly confidential and handled in accordance with applicable laws.

GRIEVANCES

In 2022, we are extremely proud to announce that our track record remains untarnished, with no incidents of corruption or any legal actions associated with anti-competitive behaviour, anti-trust violations, or monopolistic practices. This achievement serves as a clear testament to our unwavering commitment to upholding high ethical standards and nurturing a culture rooted in transparency and trust throughout our organisation.

SUSTAINABILITY AT QUADRANTE OUR PROJECTS' PERFORMANCE SUBSEQUENT DEVELOPMENTS ATTACHMENTS

INTRODUCTION

CORPORATE STEWARDSHIP

COMMUNITY INVOLVEMENT

Through our project design and consultancy work, we are dedicated to improving the wellbeing and quality of life for populations worldwide, while creating and designing sustainable environments that prioritise diversity, inclusivity, and environmental responsibility.

To achieve our vision, our dedicated team is fully committed to understanding and actively engaging with the communities we serve. We go beyond traditional engineering and architecture practices, adopting a proximity approach to connect with individuals and organisations, genuinely understanding their needs. We take pride in the fact that our Senior Management includes 93% of individuals hired from local communities, showcasing our positive market presence, nurturing local human capital, and contributing to the economic growth of the regions we operate in, further strengthening our ability to address local needs effectively.

VOLUNTEERING POLICY

We have established a Volunteering Policy to support and encourage our employees' involvement with local, national, or international organisations dedicated to socioeconomic and cultural development. This policy extends to all QUADRANTE Group employees, fostering a collaborative volunteering process that benefits both communities and our team members. By aligning our efforts, we strive to create a positive and lasting impact on society.

COMMUNITY OUTREACH

As the Christmas celebration of 2022 approached, QUADRANTE initiated a social initiative in collaboration with "O Saltarico", a social solidarity institution, to extend support to families affected by the floods in the Greater Lisbon area at the end of 2021. Through our joint effort, we successfully collected food and warm clothing to aid 22 families, providing comfort and care to 67 persons. Our small but meaningful gesture made a positive impact and brought joy to their Christmas amidst the difficulties they endured. Thus, We believe the impact that our actions can have on others and society is transformative and incredibly gratifying.

PARTICIPATIONS AND ASSOCIATIONS

We actively engage with various national and international advocacy, innovation, and knowledge-sharing organisations, contributing to our industry development and staying at the forefront of innovative practices.

By being actively involved in these associations, we can collaborate with industry peers, exchange valuable insights, and collectively address industry challenges and opportunities. Through these collaborations, we aim to play an influential role in shaping the future of our industry and promoting sustainable and responsible practices, driving positive change in the construction and engineering sectors.





















- 1. APPC Portuguese Association of Engineering and Management Consultants
- 2. CRP Portuguese Road and Rail
- 3. ALER Lusophone Renewable **Energy Association**
- 4. PTPC Portuguese Construction Technology Platform
- 5. CCIAP Arab-Portuguese Chamber of Commerce & Industry
- 6. BUILDINGSMART Smart Building Association Portugal
- 7. ASWP Smart Waste Portugal -**Business Development Network**
- 8. PPA Portuguese Water
- 9. APRH Portuguese Water Resources Association
- 10. APREN Portuguese Renewable **Energy Association**



SUBSEQUENT DEVELOPMENTS

We began our journey in 1998 with a dream that ignited our purpose: to create a company that excels at delivering solutions that add value to the world while providing exceptional service to our customers.

On February 27, 2023, a date engraved in our hearts, we joyfully celebrated Quadrante's impressive 25-year journey. This momentous occasion not only marked the fulfilment of our cherished dream but also reaffirmed our standing as a prominent industry leader in Portugal. In the initial half of 2023, we achieved another significant milestone by surpassing the 400-employee mark. This achievement solidifies our standing as a global provider of Engineering, Architecture, Environmental, and Sustainability design and consulting services.

Simultaneously, 2023 saw Quadrante's acquisition of 98% of Ambconsult's shares, a distinguished Brazilian company specialising in Engineering of Solid Waste Treatment and Storage Systems. This strategic move aligned seamlessly with our expansion strategy, accompanied by the inauguration of a new office in Vitória, Brazil.

Moreover, the year 2023 witnessed the exceptional elevation of four remarkable "Quadrantes" -Abílio Castro, Armando Santos, Inácio Duarte, and José Duarte - to the esteemed position of Global Partners. Additionally, three other exceptional "Quadrantes" - Rui Santos, João Pinto, and Pedro Moniz - ascended to the role of Local Partners.

Reinforcing the implementation of our 2021-25 Strategic Plan, João Costa, one of our four Founding Partners, took on the challenge of leading the future digital business group, assuming the role of Head of Digital. In addition, we welcomed Rodrigo Ferreira as our new Head of Environment and Sustainability. Furthermore, we were also happy to see Inácio Duarte and João Rocha embrace new responsibilities as Heads of Special Projects and Buildings and Urban Development, respectively.

The path we've walked so far inspires us to continue striving for greatness, shaping a legacy that's driven by purpose and fuelled by boundless determination. We know our journey does not end here. The world is constantly changing, and we must be able to adapt and evolve in order to continue to grow and excel. We are ready to face future challenges and continue to write our success story together, towards a better world.

MILESTONES









NEW GLOBAL PARTNERS







ARMANDO SANTOS



INÁCIO DUARTE



JOSÉ ROLO DUARTE

NEW LOCAL PARTNERS











NEW HEADS



JOÃO COSTA Digital



RODRIGO FERREIRA Environment



INÁCIO DUARTE Special Projects



JOÃO ROCHA **Buildings and Urban** Development

ATTACHMENTS

INTRODUCTION QUADRANTE AT A GLANCE SUSTAINABILITY AT QUADRANTE OUR PROJECTS' PERFORMANCE OUR OPERATIONAL PERFORMANCE SUBSEQUENT DEVELOPMENTS





GRI Standards

DESCRIPTION	QUADRANTE'S DIRECT ANSWERS OR REASONS FOR OMISSION (IF APPLICABLE)	SEE
Statement of use	This appendix outlines the GRI Content Index information relating to the QUADRANTE Group and should be reviewed in conjunction with QUADRANTE's full 2022 Sustainability Report. QUADRANTE is reporting with reference to the GRI Standards for the period from January 1, 2022, to December 31, 2022. As a multidisciplinary collective of Engineering, Architecture, Environmental and Sustainability design, and consulting companies, there are no sector standards applicable to QUADRANTE. This appendix is organised numerically according to the GRI standards. QUADRANTE material topics across our entire value chain were determined through a formal materiality assessment process, as explained in the "Sustainability at QUADRANTE > Detailing Our Focus on Sustainability" section of the Sustainability Report.	Page 7
GRI Standard 1 used	GRI 1: Foundation 2021	-

GRI 2: General Disclosures

The Organisation and its Reporting Practices

GRI STANDARDS		CONTENTS	QUADRANTE'S DIRECT ANSWERS OR REASONS FOR OMISSION (IF APPLICABLE)	SEE				
		Name of the Organisation	QUADRANTE Group, commercially recognised as QUADRANTE.					
GRI 2 General Disclosures 2021	GRI 2-1 Organisational details	Ownership and Legal Form	QUADRANTE Group comprises the companies listed in the section "QUADRANTE at a Glance > Who We Are", whose parent company is QUADRANTE Investimentos S.A., which takes the legal form of a Public Limited Company, unlisted on the stock exchange markets. Our multidisciplinary collective of Engineering, Architecture, Environmental and Sustainability design, and consulting companies comprises: > QUADRANTE ENGENHARIA Portugal > QUADRANTE ENGENHARIA Portugal > QUADRANTE Italy > QUADRANTE Italy > QUADRANTE UK > QUADRANTE UK > QUADRANTE Hedson Rail > QUADRANTE Spain > QUADRANTE France > QUADRANTE France > QUADRANTE VIAPONTE Brazil > QUADRANTE Oftana > VIAPONTE Peru > VIAPONTE Peru > INFRACONSULT Portugal	Page 9				
		Location of company's headquarters	Boavista, Oporto, Portugal	Page 14				
		Countries of Operation	Portugal (Oporto and Lisbon), United Kingdom (London), France (Paris), Italy (Milan), Romania (Bucharest), Ghana (Accra), Algeria (Algiers), Angola (Luanda), Mozambique (Maputo), Peru (Lima), Chile (Santiago de Chile), Brazil (São Paulo)					

SUBSEQUENT DEVELOPMENTS

The Organisation and its Reporting Practices (continued)

GRI STANDARDS	CONTENTS		QUADRANTE'S DIRECT ANSWERS OR REASONS FOR OMISSION (IF APPLICABLE)	SEE	
	GRI 2-2 Entities included in Organisation's Sustainability Reporting		The information disclosed in this document covers all QUADRANTE Group companies as of 2022, as listed in the section "QUADRANTE at a Glance > Who We Are", unless otherwise specified.	Page 7	
	GRI 2-3	Reporting period	January 1, 2022, to December 31, 2022.	Page 7	
	Reporting	Publication Date	October 2023	-	
	period, frequency	Issuance cycle	Annual	Page 7	
	and contact	Contact point for questions about the report and its contents	Email: QUADRANTE@qd-eng.com Phone: +351 210 067 200 Fax: +351 210 067 299	www.qd- eng.com	
GRI 2 General Disclosures 2021	GRI 2-4 Restatements of information GRI 2-5 External assurance GRI 2-6 Activities, value chain and other business relationships		GRI 305-3: QUADRANTE has extended the scope of its Scope 3 GHG emissions analysis to incorporate home-to-work and work-to-home travel data. By encompassing these previously unaccounted-for aspects, we gained a more holistic understanding of our footprint. As a result, QUADRANTE is restating the 2021 Scope 3 GHG emissions to encompass home-to-work and work-to-home travel emissions from 207.99 tCO ₂ e to 301.71 tCO ₂ e. GRI 305-4: QUADRANTE is also restating the 2021 Total GHG emissions, from 285.66 tCO ₂ e to 379.38 tCO ₂ e, because of the Scope 3 GHG emissions increase. These restatements have no material impact on our progress on the second goal of our Sustainability Commitment, achieving Carbon Neutrality in Scopes 1 and 2 and enhancing the adoption of good practices in Scope 3.	Pages 45-49	
			QUADRANTE's 2022 Sustainability Report has not been audited by an external and independent entity. We intend to progress towards obtaining an audited and certified real an independent third party.		
			an independent third party. QUADRANTE is a multidisciplinary group of Engineering, Architecture, Environmental and Sustainability professional services companies in design and consulting. QUADRANTE's portfolio encompasses distinct Business Units, which include Special Projects, Transport Infrastructure, Energy and Industry, Buildings and Urban Development, Waste and Water Utilities, Environment, and Construction Management and Supervision. QUADRANTE comprises a collective of architects, designers, engineers, digital technology experts, project managers, and other professionals within the Engineering and Construction Industry working together to build a better world. QUADRANTE's value chain is illustrated in the section "Sustainability at QUADRANTE > Our Approach to sustainability > Understanding our value chain" of this report. The upstream segment of our value chain includes our Suppliers of goods, encompassing leased buildings, vehicle fleet, and vendors (for purchases of IT hardware and software, telecommunications, furniture, office, and technical supplies, etc.). QUADRANTE's operations segment includes our Employees, Business Associates, Consultants, and Subconsultants. We thus place a paramount emphasis on promoting responsible business practices within our operations. From our offices to managing our fleet of vehicles or through our corporate travel, we seek to minimise our environmental footprint and maximise positive socioeconomic impact. Nurturing the well-being of our employees and establishing meaningful partnerships is of utmost importance throughout the entire journey of our service provision and project design. In the downstream segment of our value chain, we diligently evaluate the impacts of our services on our clients and their stakeholders. By delivering sustainable outcomes and striving to create lasting positive change, we ensure that our projects leave a meaningful legacy in the communities we serve.	Pages 9, 12, and 21	



Activities and Employees

GRI STANDARDS	CONTENTS	QUADRANTE'S DIRECT ANSWERS OR REASONS FOR OMISSION (IF APPLICABLE)	SEE	
GRI 2 General Disclosures 2021	GRI 2-7 Employees	Numbers are presented in the table below.	Page 51	

EMPLOYEE NUMBERS AND DEMOGRAPHICS			Female			Male				Total				
EMPLOYEE NOT	EMPLOTEE NOMBERS AND DEMOGRAPHICS				2022		2021		2022		2021		2022	
Description		#	%	#	%	#	%	#	%	#	%	#	%	
	Full Time		76	32.34%	111	34.58%	158	67.23%	201	62.62%	234	99.57%	312	97.20%
Dy Contractual Dand	Part Time		0	0.00%	5	1.56%	1	0.43%	4	1.25%	1	0.43%	9	2.80%
By Contractual Bond	Permanent		52	22.13%	82	25.55%	125	53.19%	154	47.98%	177	75.32%	236	73.52%
	Temporary		24	10.21%	34	10.59%	34	14.47%	51	15.89%	58	24.68%	85	26.48%
	Europe	Oporto Offices	9	3.83%	25	7.79%	32	13.62%	54	16.82%	41	17.45%	79	24.61%
		Lisbon Offices	65	27.66%	74	23.05%	116	49.36%	116	36.14%	181	77.02%	190	59.19%
By Location		Other Offices	0	0.00%	6	1.87%	0	0.00%	8	2.49%	0	0.00%	14	4.36%
	Africa		1	0.43%	1	0.31%	4	1.70%	3	0.93%	5	2.13%	4	1.25%
	Latin America	Latin America		0.43%	10	3.12%	7	2.98%	24	7.48%	8	3.40%	34	10.59%
Total Group		76	32.34%	116	36.14%	159	67.66%	205	63.86%	235	100.00%	321	100.00%	

		While the majority of QUADRANTE's work is performed by our employees, we also access the services of several consulting and subconsulting companies. Our consultants and	
GRI 2	GRI 2-8	subconsultants provide a variety of services throughout the year based on our project workload and needs. These activities encompass technical and administrative tasks, both	
General Disclosures		office-based and field-based.	-
2021	Workers who are not employees	Although supplier information is collected on these companies, additional employment details are not collected on our consultants and subconsultants. This is because these	
		workers are not QUADRANTE's employees and are not guaranteed hours.	

Governance

GRI STANDAR	RDS CONTENTS	QUADRANTE'S DIRECT ANSWERS OR REASONS FOR OMISSION (IF APPLICABLE)	SEE
GRI 2 General Disclosu 2021	GRI 2-9 Governance structure and composition	QUADRANTE's highest governance body is our Executive Committee. Working collaboratively with our Senior Management and the Transformation Management Office team, they actively engage and steer our environmental, social, and governance topics. Environmental, Social and Governance committees include the Sustainability Committee, the Talent Committee, the Digital Committee, and the Financial Committee. These committees are responsible for decision-making, strategy implementation, and managing impacts on the economy, environment, people, and related corporate governance themes.	Page 22

INTRODUCTION QUADRANTE AT A GLANCE SUSTAINABILITY AT QUADRANTE OUR PROJECTS' PERFORMANCE OUR OPERATIONAL PERFORMANCE SUBSEQUENT DEVELOPMENTS



Governance (continued)

GRI STANDARDS	CONTENTS	QUADRANTE'S DIRECT ANSWERS OR REASONS FOR OMISSION (IF APPLICABLE)	SEE
GRI 2 General Disclosures	GRI 2-14 Role of the highest governance body in sustainability reporting	This report is written by our ESG team, with contributions from members of the Sustainability, Talent, Digital and Financial Committees. Additionally, our CEO, Heads of Business Units, Operation Director, Client and Project Managers, and support professionals contribute with specific contents and insights to the sections dedicated to our projects and operations. Our CEO has reviewed and approved the information included in this 2022 Sustainability Report. In addition, all ESG Committees have further reviewed and approved the information included in this Sustainability Report.	Page 7
2021	GRI 2-17 Collective knowledge of the highest governance body	The members of our ESG committees have extensive industry expertise. Our ESG team comprises leaders and experts in sustainability, environment, human resources, talent, information technologies, digitisation, management, economics, and finance. With an average age of 42 years, ESG team members have, on average, more than 15 years of experience in ESG-related subjects.	Page 22

Strategy, Policies, and Practices

GRI STANDARDS	CONTENTS	QUADRANTE'S DIRECT ANSWERS OR REASONS FOR OMISSION (IF APPLICABLE)	SEE
		QUADRANTE's steadfast commitment to sustainable development is evident in our thoughtful adoption of the United Nations Sustainable Development Goals (UN SDGs)	
		framework as a guiding force for our corporate strategy. Our dedicated Sustainability Manager orchestrates the implementation of this strategy across both our projects and day-	
		to-day operations.	
	GRI 2-22	Within this report, you'll find compelling statements that underscore the profound relevance and significance of Sustainability to QUADRANTE's future. These affirmations are	Pages 2,
	Statement on sustainable	prominently featured in the introductory text and resonate through the message from our CEO. Furthermore, we have allocated a dedicated section in this report, "Sustainability	5, 15-24,
	development strategy	at QUADRANTE", to expound upon our commitment and the tangible actions that reinforce our sustainability approach.	and 26-35
		At QUADRANTE, our commitment extends to the betterment of communities and the enhancement of quality of life. We hold sustainable design practices in the highest regard,	
GRI 2		as they enable us to deliver exceptional performance aligned with the UN SDGs. These practices are anchored in a core set of sustainability principles integrated into each of our	
General Disclosures		projects. For a more detailed insight into how we effectively engage with the UN SDGs in our projects, see section "Our Projects' Performance" within this report.	
2021		QUADRANTE has firmly established its brand identity on the foundation of collaboration with clients to create and construct infrastructure that is sustainable, responsible,	
2021		and built to endure for the betterment of our world. Our commitment extends to actively supporting the realisation of objectives set forth in the United Nations Sustainable	
		Development Goals (UN SDGs). Additionally, at QUADRANTE, we align ourselves with globally recognised environmental principles, as articulated in the "Rio Declaration on	Pages 7,
	GRI 2-23	Environment and Development" by the United Nations. In this regard, we give paramount importance to the "Precautionary Principle," emphasising the necessity of taking	24, 26-35,
	Policy commitments	precautionary measures in the face of potential environmental risks, even when faced with scientific uncertainty.	45, 53,
	Policy commitments	QUADRANTE upholds a multitude of policies that underscore our dedication to responsible business conduct. These encompass our Sustainability Policy, Quality and Environment	
		Policy, Corporate and Social Responsibility Principles, Code of Ethics and Conduct, Anti-Corruption and Bribery Policy, Diversity and Inclusion Policy, Living Wage Policy, Slavery	39-60
		and Human Trafficking Statement, Occupational Health and Safety Policy, and Risk Prevention Policy. Our policies are readily accessible to our employees via QUADRANTE's	
		internal website, and pertinent policies intended for external stakeholders can be found on qd-eng.com.	



Governance (continued)

GRI STANDARDS	CONTENTS	QUADRANTE'S DIRECT ANSWERS OR REASONS FOR OMISSION (IF APPLICABLE)	SEE
		QUADRANTE disseminates its stated policy commitments throughout the organisation by means of consistent and systematic communication. This dissemination is supported by	
		a formally integrated management system, encompassing ISO-certified standards such as ISO 9001 and ISO 14001.	
		Our commitment to excellence is reinforced through regular internal and external audits, which serve as comprehensive assessments of our business acumen and performance.	
	GRI 2-24 Embedding policy commitments	During our strategic planning endeavours, we diligently assess and proactively address potential environmental and social impacts stemming from our operations and projects, thus safeguarding against any degradation.	Pages 22, 45, and 59-60
		Our policy commitments are thoughtfully conveyed to all relevant stakeholders through diverse channels of communication, tailored to the specific needs and preferences of each party involved.	
		To seek advice for implementing QUADRANTE's policies and practices employees are encouraged to speak with their line manager, or the Human Resources team. External	
		stakeholders (Clients, Local Communities, Public Entities, NGOs, Business Associates, Consultants, Subconsultants, and Suppliers) should contact us via QUADRANTE@qd-eng.com	
		regarding any questions related to QUADRANTE's policies and practices.	
GRI 2	GRI 2-26 Mechanisms for seeking advice and raising concerns.	Our stakeholders can use our secure whistleblowing channel to inform us about suspected compliance violations of our Code of Conduct or, in general, of the QUADRANTE Group's Regulatory Compliance Model, via whistleblow@qd-eng.com. All reports are handled and investigated according to QUADRANTE's compliance processes. All information provided, including the identity of the reporter and any ensuing internal investigation, is treated as strictly confidential and handled in accordance with applicable laws.	Page 60
General Disclosures 2021		Specific details related to the number and types of concerns raised during the reporting period, and the percentage of concerns that were addressed and resolved or found to be unsubstantiated are considered confidential and, as such, are not disclosed.	
	GRI 2-27	As determined by QUADRANTE's Compliance team, there are no material fines or sanctions to report for noncompliance with laws or regulations in environmental (including for	
	Compliance with laws and	environmental non-compliance), social (including human rights and non-discrimination), and economic areas (including corruption, bribery, anticompetition, criminal offenses, or	Pages 45
	regulations	unethical business practices), during the reporting period of this report (January 1, 2022, through December 31, 2022).	and 60
		QUADRANTE actively engages with various national and international advocacy, innovation, and knowledge-sharing organisations, contributing to our industry development and	
		staying at the forefront of innovative practices. These memberships include:	
		1. APPC - Portuguese Association of Engineering and Management Consultants	
		2. CRP – Portuguese Road and Rail Centre	
		3. ALER – Lusophone Renewable Energy Association	
	GRI 2-28	4. PTPC - Portuguese Construction Technology Platform	Page 61
	Membership associations	5. CCIAP – Arab-Portuguese Chamber of Commerce & Industry	
		6. BUILDINGSMART - Smart Building Association Portugal	
		7. ASWP - Smart Waste Portugal - Business Development Network	
		8. PPA - Portuguese Water Partnership	
		9. APRH - Portuguese Water Resources Association	
		10. APREN - Portuguese Renewable Energy Association	



GRI 3: Material Topics

Material Analysis

GRI STANDARDS	CONTENTS	QUADRANTE'S DIRECT ANSWERS OR REASONS FOR OMISSION (IF APPLICABLE)	SEE	
		In 2021, we promoted an analysis of material topics for sustainability with our clients, partners, employees, and managers, within the scope of Objective 4 of our commitment (Transparency and		
		Performance Reporting) to define the central themes for managing our Sustainability performance.		
	GRI 3-1	The materiality analysis of QUADRANTE involved an in-depth assessment of our activities and the priorities of our stakeholders. The main material topics of this analysis have shaped the focus of		
	Process to	our sustainability strategy, as well as the topics reported here.	Dages 16	
	determine	Based on this analysis, we grouped the material topics according to operational priority, managed and monitored topics, and reportable and non-reportable topics. Nevertheless, some of the	Pages 16,	
	material topics	topics not considered as material by our internal stakeholders were monitored and reported because they reflect our values and meet the specific requirements of our stakeholders. On the other	23	
	material topics	hand, material topics with less relevance were followed up on but are not reported in this document.		
		In 2022, we conducted a review of our Materiality Analysis to enhance the clarity of our process and the communication of our material topics. As a result, we made minor adjustments to our		
		materiality.		
	GRI 3-2 List of material			
		QUADRANTE's list of prioritised material topics is included on the following table along with a reference to the associated GRI categories. Since our 2021 reporting, this list of material topics has	Page 23	
	topics	seen minimal changes, with only minor adjustments made.	. 490 20	
	topics			
		Based on QUADRANTE's materiality analysis, we grouped the resulting material topics according to operational priorities, managed and monitored topics, and reportable and non-reportable		
RI 3:		topics.		
1aterial Topics 2021		Management approach to material themes		
		> The material topics (2, 3, 9, 12, 14, 16, 17, 18 and 19) determined to have a high influence and impact were defined as priorities in our approach to both projects and operations.		
		> In turn, the material topics (1, 4 and 5) determined to have an average influence or impact were defined as manageable.		
		> The material topics (6, 8, 10, 11 and 15) not considered to have a high impact by our managers and employees were monitored and reported because they reflected our values and had a strong		
		influence on the decisions of our external stakeholders.		
	GRI 3-3	> The material topics (7 and 13) with less relevance to stakeholders were only followed through the Quality and Environmental Management System (QEMS) and procedures related to compliance	Pages 23,	
	Management of	with the Portuguese General Regulation on Data Protection (RGPD).	26, and	
	material topics	Approach to reporting material themes	44	
	material topics	The material topics with a direct impact on our daily activities and operations are reported in this document in the section "Our Operational Performance", which describes our performance		
		through GRI indicators, considering our Ecological Legacy (Material Topics 8, 9, 10, and 15), our Talent-centric Vision (Material Topics 2, 3, 4, 5, 6), our Economic Prosperity (Material Topic 1), our		
		Digital Evolution (Material Topic 16), and our Corporate Stewardship (Material Topics 3, 12, and 14).		
		The material topics (11, 16, 17, 18 and 19) with direct impact on our projects are reported in this document in the section "Our Projects' Performance". We deeply understand that the infrastructure		
		and buildings we design are our legacy to future generations. This awareness drives us to take a holistic approach to sustainability (Material Topics 17, 11 and 19) and consider the full lifecycle of		
		our projects (Material Topic 18), while exploring digital transformation opportunities (Material Topic 16).		
		We excluded material topics 7 and 13 from this report as they were deemed less relevant by all our stakeholders.		



SUBSEQUENT DEVELOPMENTS

Material Analysis (continued)

GRI STANDARDS	CONTENTS	QUADRANTE'S DIRECT ANSWERS OR REASONS FOR OMISSION (IF APPLICABLE)	SEE
GRI 3:	GRI 3-2 3-3		Pages 23,
Material Topics 2021	Table of Material	Numbers are presented in the table below.	26, and
	Topics		44

GRI 3-2 MATERIAL TOPICS					GRI 3-3 MATERIAL TOPICS MANAGEMENT	
AREA	CATEGORY	NO.	MATERIAL TOPICS	GRI	MANAGEMENT	REPORTING
		17	Sustainable Project Design		Prioritise	Report
	GRI 3-2 3-3	11	Project Biodiversity Protection	2-22	Monitor	Report
Projects'	Table of Material	18	Project Lifecycle Impacts	417	Prioritise	Report
Performance	Topics	19	Project Climate Change Resilience		Prioritise	Report
	Digital Evolution	16	Innovation and Digital Transformation (Projects)	-	Prioritise	Report
		14	Environmental Compliance	2-27	Prioritise	Report
		9	Energy Performance	302	Prioritise	Report
	Facilities I I amount	8	Water Performance	303	Monitor	Report
	Ecological Legacy	10	Greenhouse Gas Emissions	305	Monitor	Report
		7	Waste Management	306	Follow	No Reporting
		15	Sustainable Purchasing and Supply Chain	308	Monitor	Report
		6	Employment Practices and Talent Attraction	2-7 401 404	Monitor	Report
Operational	Talent Centric Vision	2	Diversity, Equality, and Inclusion	2-23 2-27 405 406	Prioritise	Report
Performance		4	Occupational Health and Safety	403	Manage	Report
criorinance		5	Training and Education	404	Manage	Report
	Economic Prosperity	1	Financial Health and Performance	201 202	Manage	Report
	Digital Evolution	16	Innovation and Digital Transformation (Operations)	-	Prioritise	Report
	Corporate	12	Ethical Business Practices	2-23 2-27 202 205 206 413	Prioritise	Report
	Stewardship	3	Human Rights Practices	2-23 2-27 409	Prioritise	Report
		13	Cybersecurity and Privacy	408	Follow	No Reporting



INTRODUCTION QUADRANTE AT A GLANCE

SUSTAINABILITY AT QUADRANTE

OUR PROJECTS' PERFORMANCE

OUR OPERATIONAL PERFORMANCE

Specific Disclosures

Economic Performance Indicators

Economic Performance

GRI STANDARDS	CONTENTS	QUADRANTE'S DIRECT ANSWERS OR REASONS FOR OMISSION (IF APPLICABLE)	SEE
GRI 201:	GRI 201-1		D75
Economic	Direct economic value generated	Numbers are presented in the table below.	Pages 35
Performance 2016	and distributed		and 51

			2021			2022	
		#	Contribution by Business Unit	%	#	Contribution by Business Unit	
			Special Projects	18.9%		Special Projects	13.6%
			Transport Infrastructure	25.3%		Transport Infrastructure	30.4%
	Sales and Services		Energy and Industry	17.7%		Energy and Industry	15.8%
	Rendered	€18.65M	Buildings and Urban Development	16.7%	€27.79M	Buildings and Urban Development	15.9%
	Rendered		Waste and Water Utilities	8.2%		Waste and Water Utilities	7.3%
			Environment	7.8%		Environment	11.0%
			Construction Management and Supervision	5.4%		Construction Management and Supervision	6.2%
Generated Value		#	Contribution by Business Unit	%	#	Contribution by Business Unit	%
value			Special Projects	59.0%		Special Projects	79.0%
			Transport Infrastructure	65.0%		Transport Infrastructure	72.0%
	Revenues		Energy and Industry	85.0%		Energy and Industry	93.0%
	contributing to	73.0%	Buildings and Urban Development	80.0%	80.0%	Buildings and Urban Development	86.0%
	the UN SDGs		Waste and Water Utilities	91.0%		Waste and Water Utilities	90.0%
			Environment	71.0%		Environment	75.0%
			Construction Management and Supervision	70.0%		Construction Management and Supervision	80.0%

NOTE: The percentages related to sales and services rendered are cumulative. The percentages related to the United Nations Sustainable Development Goals (UN SDGs) are calculated based on the corresponding values of sales and services rendered, with each percentage expressed as a standalone value, not exceeding 100%. In other words, these percentages are not cumulative.

		#	%	#	%
Bi-t-ibt-d	Employees	€4.90M	26.3%	€7.21M	25.9%
Distributed	Third Parties	€8.88M	47.6%	€14.44M	52.0%
Value	State	€1.25M	6.7%	€1.75M	6.3%



Market Presence

GRI STANDARDS	CONTENTS	QUADRANTE'S DIRECT ANSWERS OR REASONS FOR OMISSION (IF APPLICABLE)	SEE
GRI 202:	GRI 202-2		
Market Presence	Proportion of senior management	Numbers are presented in the table below.	Page 61
2016	hired from the local community		

SENIOR MANAGEMENT HIRED LOCALLY Description		Female			Male				Total				
		2021		2022		2021		2022		2021		2022	
		#	%	#	%	#	%	#	%	#	%	#	%
Canian Managana	Locally hired	5	22.73%	11	27.50%	14	63.64%	26	65.00%	19	10.50%	37	92.50%
Senior Managers	Externally hired	0	0.00%	0	0.00%	3	13.64%	3	7.50%	3	13.64%	3	7.50%
TOTAL GROUP		5	22.73%	11	27.50%	17	77.27%	29	72.50%	22	100.00%	40	100.00%

NOTE: Local hires were considered when senior managers held citizenship in the country of their operation. Country managers who did not hold citizenship in the assigned country were categorised as external hires.

Anti-corruption

GRI STANDARDS	CONTENTS	QUADRANTE'S DIRECT ANSWERS OR REASONS FOR OMISSION (IF APPLICABLE)	SEE
GRI 205:	GRI 205-1 Operations assessed for risks related to corruption	QUADRANTE's Code of Ethics and Conduct, along with our Anti-Corruption and Bribery Policy, are foundational documents that uphold and advocate for elevated ethical standards. They actively foster exemplary attitudes and behaviours among all stakeholders. We maintain an ongoing global vigilance regarding corruption concerns within our operations. We have implemented rigorous control measures to identify and proactively address the most critical risks. Specific details related to operations assessed for corruption-related risks are considered confidential and, as such, are not disclosed.	Page 59
Anti-corruption 2016	GRI 205-3 Confirmed incidents of corruption and actions taken	Based on QUADRANTE's Compliance team's assessment, no incidents of corruption have been confirmed during the reporting period covered by this report (January 1, 2022, through December 31, 2022).	Page 60

Anti-competitive Behaviour

(GRI STANDARDS	CONTENTS	QUADRANTE'S DIRECT ANSWERS OR REASONS FOR OMISSION (IF APPLICABLE)	SEE
GRI 206:		GRI 206-1		
		Legal actions for anti-competitive	QUADRANTE's Compliance team recorded no legal actions related to anti-competitive behaviour, anti-trust violations, or monopolistic practices during the reporting period	Page 60
			encompassed by this report (January 1, 2022, through December 31, 2022).	Page 60
В	ehaviour 2016	practices		



Environmental Performance Indicators

Energy Performance

GRI STANDARDS	GRI STANDARDS CONTENTS STANDARDS, METHODOLOGIES, ASSUMPTIONS, AND/OR CALCULATION FACTORS CONSIDERED						SEE					
GRI 302 Energy 2016	GRI 302-1 Energy consum GRI 302-3 Energy intensit	ption within the organisation	Numbers are presented in the table below.	Numbers are presented in the table below.						Pages 46 and 47		
			ENERGY	ENERGY 2021 Year Data 2022								
		Description	Source	Value	Unit	Value	Unit	Value	Unit	Value	Unit	

	ENERGY	Year Data							
	ENERGY		20	21		2022			
Description	Source	Value	Unit	Value	Unit	Value	Unit	Value	Unit
	Diesel consumption of generators	12.0		0.4		0.0		0.0	
CDI 702 1	Diesel consumption of the vehicle fleet	10,789.0	L	391.1		15,007.8	L	544.0	
GRI 302-1	Petrol consumption of the vehicle fleet	2,936.0	98.0	GJ	11,882.4		396.9	GJ	
Energy consumption	Electricity	214,782.0	kWh	773.2		317,587.4	kWh	1,143.3	
	Total			1,262.7		2,084.2			
GRI 302-3			550 02/ 1 / / 507 02/ 1 / /					mlayaa baar	
Energy Intensity		5.69 GJ/employee/year 6.97 C				6.97 GJ/em	employee/year		

Energy Performance

GRI STANDARDS	CONTENTS	STANDARDS, METHODOLOGIES, ASSUMPTIONS, AND/OR CALCULATION FACTORS CONSIDERED	SEE
GRI 303	GRI 302-5 Water consumption		Dagga / C
Water and Effluents 2016	QDE Indicator Water intensity	Numbers are presented in the table below.	Pages 46 and 48

	WATER			Year Data								
				021		2022						
Description	Source	Value	Unit	Value	Unit	Value	Unit	Value	Unit			
GRI 303-5 Water consumption	Consumption of drinking water from the network	886,200.0	L	886.2	m³	1,513,000.0	L	1,513.0	m³			
QDE Indicator Water Intensity			3.99 m³/en	nployee/year		5.06 m³/employee/year						



Greenhouse Gas Emissions

GRI STANDARDS	INDICATORS	STANDARDS, METHODOLOGIES, ASSUMPTIONS, AND/OR CALCULATION FACTORS CONSIDERED	SEE
GRI 305 Emissions 2016	GRI 305-1 Direct GHG emissions GRI 305-2 Energy indirect GHG emissions GRI 305-3 Other indirect GHG emissions GRI 305-4 GHG emissions intensity	Numbers are presented in the table below.	Pages 46 and 49

	IS EMISSIONS			Ye	ear Data		
GF	HG EMISSIONS	2021			2022		
Description	Source	Activity	Value	Units	Value	Unit	Value
GRI 305-1	SCOPE 1 Direct emissions (occurring from company equipment or processes)	Emergency generators (diesel) Company fleet (petrol) Company fleet (diesel)	0.03 7.07 29.26		Emergency generators (diesel) Company fleet (petrol) Company fleet (diesel)	0.00 28.20 37.82	
	Total Scope 1	Refrigerant leaks from air-conditioning/refrigeration equipment	36.36		Refrigerant leaks from air-conditioning/refrigeration equipment	0.00 66.02	
	SCOPE 2 Indirect emissions resulting from	Electricity purchased (Market Based)	41.31		Electricity purchased (Market Based)	28.10	
GRI 305-2	the production of purchased electricity	Electricity purchased (Location Based)	28.78		Electricity purchased (Location Based)	45.24	
	Total Scope 2		41.31			28.10	
GRI 305-1 2	Total Scopes 1 + 2		77.67	tCO ₂ e		94.12	tCO₂e
		Business air travel	150.99		Business air travel	248.67	
	SCOPE 3	Business train travel	0.58		Business train travel	3.46	
	Indirect emissions, which occur	Business Automotive travel	54.38		Business Automotive travel	63.93	
		Home-work-home commuting	93.66		Home-work-home commuting	256.81	
GRI 305-3	outside the organisation's boundaries, but which result from	Potable water supply	0.23		Potable water supply	0.21	
	its activity	Wastewater treatment	1.00		Wastewater treatment	3.52	
	its activity	Municipal solid waste treatment	0.83		Municipal solid waste treatment	15.39	
		Paper life cycle	0.04		Paper life cycle	0.05	
	Total Scope 3		301.71			592.04	
GRI 305-1 2 3	Total Scopes 1 + 2 + 3		379.38			686.16	
GRI 305-4	Carbon Intensity	5.69 GJ/employee/year			6.97 GJ/employee/year		

SUBSEQUENT DEVELOPMENTS ATTACHMENTS

OUR OPERATIONAL PERFORMANCE

Sustainable Purchasing and Supply Chain

GRI STANDARDS	INDICATORS	STANDARDS, METHODOLOGIES, ASSUMPTIONS, AND/OR CALCULATION FACTORS CONSIDERED	SEE
GRI 308	GRI 308-1 Legal actions for anti-competitive behaviour, anti-trust, and monopoly practices	QUADRANTE's supply chain includes centrally or locally managed suppliers of goods and services. We also work with subcontractors and sub-consultants within our design activities. In this context, our purchasing management team uses our Code of Ethics and Conduct to positively influence the socio-environmental impacts of our current and future suppliers.	
Supplier Environmental Assessment 2016	GRI 308-2 Negative environmental impacts in the supply chain and actions taken	We have reviewed the procurement processes that contribute to our carbon footprint, focusing on the supply of vehicles for our fleet (Scope 1), the supply of energy to our offices (Scope 2), and the supply of working travel, focusing on air travel (Scope 3). Our review resulted in new Fleet and Travel Policies with new screening requisites for related Suppliers. In addition, we have adopted a green energy procurement standard in all energy contracts where we possess full ownership. We intend to gradually continue reviewing other procurement and sourcing policies and processes in order to reassess the actual and potential negative environmental impacts associated with them.	Pages 21 and 59

Environmental Standards, methodologies, assumptions, and calculation factors

GRI STANDARDS	INDICATORS	STANDARDS, METHODOLOGIES, ASSUMPTIONS, AND/OR CALCULATION FACTORS CONSIDERED
		In calculating the direct energy consumption (fuel consumption) in GJ, the following formula was used:
		· Fuel consumption (I) * PCIX * Density X / 1000
		It also includes the following conversion factors used in the calculation of GHG emissions:
	Scope 1 CO ₂ emissions	· Diesel PCI (generators) - 43.31 GJ/t (Source: APA - Valores de densidade dos combustíveis a utilizar no âmbito do regime CELE)
	scope i CO ₂ emissions	· PCI diesel and petrol (mobile emissions) – 43.31 GJ/t and 44.77 GJ/t, respectively (Source: NIR 2023 Portugal (table 3-29 - Emission factors for Greenhouse gases in the building and
		construction industry, page 3-64)
		· Density of diesel (generators) - 0.837 kg/l (Source: APA - Valores de densidade dos combustíveis a utilizar no âmbito do regime CELE)
		· Density of diesel and petrol (mobile emissions) – 0.840 kg/l and 0.746 kg/l, respectively (Source: Densidade produtos petróleo da DGEG 2019)
GRI 305		To calculate the transformation of indirect electricity consumption into GJ, the following conversion factor was used:
Emissions 2016		·1 kWh = 0.0036 GJ.
		To calculate electric energy consumption, the following formula was used:
		• Emission = Consumption X * Emission factor (EF)X
		It also includes the following emission factors and parameters used in the calculation of GHG emissions:
	Scope 2 CO₂ emissions	· Mainland Portugal electricity production – market-based method - 0.152 kg CO₂e/kWh and 0.243 kg CO₂e/kWh for EDP and Endesa, respectively (Sources: Relatório Annual Integrado EDP
		2022; Endesa – Origem de Energia)
		· Mainland Portugal electricity production – location-based method - 0.137 kg CO₂e/kWh (Source: APREN, mix energético 2022)
		· Brazil electricity production – market-based method - 0.123 kg CO₂e/kWh for ENEL (Source: Sustainability Report 2022 ENEL Américas)
		· Brazil electricity production – location-based method - 0.341 kg CO₂e/kWh (Source: Ministério da Ciência, Tecnologia e Inovação, GOV.BR, 2022)



Environmental Standards, methodologies, assumptions, and calculation factors (continued)

GRI STANDARDS	INDICATORS	STANDARDS, METHODOLOGIES, ASSUMPTIONS, AND/OR CALCULATION FACTORS CONSIDERED
		To calculate GHG emissions from land travel, the following emission factors were used:
		· Diesel Vehicle Portugal - 0.194 kg CO₂e/km (Source: APA - NIR 2023)
		• Petrol Vehicle Portugal - 0.204 kg CO₂e/km (Source: APA - NIR 2023)
		· Hybrid Vehicle - 0.142 kg CO₂e/km (Source: APA - NIR 2023)
		· Motorcycle Portugal - 0.130 kg CO₂e/km (Source: APA - NIR 2023)
		· Bus Portugal - 0.187 kg CO₂e/km.pax and 0.097 kg CO₂e/km.pax for Lisbon and Porto, respectively (Sources: Carris 2021; DEFRA 2022)
		· Train Portugal - 0.0258 kg CO₂e/km.pax (Source: CP 2020)
		· Metro Portugal - 0.042 kg CO ₂ e/km.pax and 0.040 kg CO ₂ e/km.pax for Lisbon and Oporto, respectively (Sources: Metro de Lisboa 2021; Metro do Porto 2018)
		· Ferry Portugal - 0.190 kg CO₂e/km.pax (Source: Transtejo+Soflusa 2018)
		• Petrol Vehicle Brazil - 0.172 kg CO₂e/km (Source: CETESB 2021)
		• Ethanol Vehicle Brazil - 0.146 kg CO₂e/km (Source: CETESB 2021)
		· Motorcycle Brazil - 0.047 kg CO₂e/km (Source: CETESB 2021)
		· Bus Brazil - 0.094 kg CO₂e/km.pax (Source: Metrô São Paulo 2020)
		• Train Brazil - 0.035 kg CO₂e/km.pax (Source: IPCC 2018)
		· Metro Brazil - 0.006 kg CO₂e/km.pax (Source: Metrô São Paulo 2020)
		To calculate GHG emissions from air travel, the following formula was used:
		· Airplane Emission = Travel (km) X * EFX * Takeoff Factor * RFI
		It also includes the following emission factors and parameters used in the calculation of GHG emissions:
305	Sanna 7 CO aminaiana	· Airplane, Domestic Flight EF CO ₂ - 0.12871 kg CO ₂ e/km (Source: DEFRA 2022)
issions 2016	Scope 3 CO ₂ emissions	· Airplane, Short-Haul Flight EF CO ₂ - 0.08040 kg CO ₂ e/km (Source: DEFRA 2022)
		· Airplane, Long Haul Flight EF CO ₂ - 0.10111 kg CO ₂ e/km (Source: DEFRA 2022)
		· Airplane, Domestic Flight EF CH ₄ - 0.0001 kg CO ₂ e/km (Source: DEFRA 2022)
		· Airplane, Short Haul Flight EF CH₄ - 0.00001 kg CO₂e/km (Source: DEFRA 2022)
		· Airplane, Long Haul Flight EF CH₄ - 0.00001 kg CO₂e/km (Source: DEFRA 2022)
		· Airplane, Domestic Flight EF N₂O - 0.00122 kg CO₂e/km (Source: DEFRA 2022)
		· Airplane, Short Haul Flight EF N ₂ O - 0.00076 kg CO ₂ e/km (Source: DEFRA 2022)
		· Airplane, Long Haul Flight EF N₂O - 0.00096 kg CO₂e/km (Source: DEFRA 2022)
		· Take-off Factor - 109% (Source: DEFRA/IPCC 1999)
		• RFI - 1.9% (Source: DEFRA/IPCC 1999)
		The following emission factors and parameters were used in the calculation of GHG emissions from wastewater treatment:
		· 0.0016 kg CH ₄ /pax.day in Portugal and 0.0030 kg CH ₄ /pax.day in Brazil (the day corresponds to 8 hours and the employees' office working days in 2022 were considered).
		The following emission factors were used for the calculation of emissions associated with paper consumption, treatment of waste, and water consumption:
		· Paper Lifecycle - 0.27 t CO₂e/t paper consumed (Source: CEPI - Key Statistics 2021)
		• Recycling Portugal - 0.0213 kg CO₂e/kg waste (Source: DEFRA 2022)
		• Recycling Brazil - 0.1102 kg CO₂e/kg waste (Source: EPA 2023)
		· Landfill Portugal - 1.0784 kg CO₂e/kg waste (Source: APA - NIR 2023)
		· Landfill Brazil - 0.2976 kg CO₂e/kg waste (Source: EPA 2023)
		· Composting Brazil - 0.1810 kg CO₂e/kg waste (Source: EPA 2023)



Social Performance Indicators

Employment Practices and Talent Attraction

STANDARDS	CONTEN	ITS		QUADRANTE'S DIRECT ANSWERS OR REASONS FOR OMISSION (IF APPLICABLE)												
401: loyment 2016 on	GRI 401-1 New employee hires and tur	nover	Numbers are presented in	the table be	elow.											
					Fer	nale			Ма	ile	le		То	tal		
		NEW HIRES		20	021	2022 #		2021 #		2022		2021		2022		
		Description			#					#	#		#	#		
		New Hires		3	39	7	1	7	0	9	91	1	09	16	52	
	Gender	Voluntary Exits		1	12	3			6	3	55		38		5	
		Total Exits		1	14		33		37		43		51		76	
				≤ 24		25-34		35-44		45-54		≥ 55		Total		
		Description		2021	2022	2021	2022	2021	2022	2021	2022	2021	2022	2021	2022	
		New Hires		22	18	56	72	22	32	9	21	0	19	109	162	
	Age	Voluntary Exits		2	1	21	43	7	16	5	4	3	1	38	65	
		Total Exits		2	1	26	46	12	19	8	7	3	3	51	76	
				≤	24	25-	34	35	-44	45	-54	≥	55	То	tal	
		Description		20	021	20	21	20	21	20)21	2	021	20)21	
		Employee Entry Rate	nte	16.	60%	22.1	12%	29.	79%	28.	35%	46	.38%	50.	47%	
	Total Group	Employee Turnove	r Rate	5.9	96%	10.2	28%	15.7	74%	13.40%		21.70%		23.68%		
		Employee Rotation	n Rate	11.3	28%	16.2	20%	22.	77%	20.	87%	34	.04%	37.0	07%	

Occupational health and safety

GRI STANDARDS	CONTENTS	QUADRANTE'S DIRECT ANSWERS OR REASONS FOR OMISSION (IF APPLICABLE)	SEE
403: Occupational Health and Safety	GRI 403-1 Occupational health and safety management system	At QUADRANTE we have implemented a Health and Safety Toolkit, as well as an internal Health and Safety Management System, with embedded emergency management protocol to prevent injuries, or damages to the environment. We aim to provide a secure and conducive environment by diligently adhering to occupational medicine obligations, assigning clear corporate responsibilities, conducting comprehensive hazard assessments, implementing robust accident investigation, and reporting procedures, providing health and safety training, conducting regular workplace inspections, and effectively communicating health and safety issues and procedures to all our employees. Our Health and Safety Toolkit, which applies to all Quadrant Group companies and, therefore, to all our operational activities, considers local adaptations if necessary. It comprises our Occupational Health and Safety Policy, an Injury and Disease Prevention Program, a Risk Prevention Strategy and Plan, and an Emergency Plan and Toolbox.	Page 53
2018	GRI 403-3 Occupational health services	We extend health insurance coverage to 81% of our employees through their enrollment in QUADRANTE's corporate health insurance plan, offered in collaboration with a trusted partner. Our partner, along with health service providers, handles our employees' health data, which is kept confidential and not disclosed to QUADRANTE, in accordance with the Portuguese General Data Protection Regulation (RGPD). Specific programs provide coverage for 16% of our employees in compliance with the different labour laws of the countries where they operate. In addition, our CMS team members assigned to specific construction sites (3% of our employees). Moreover, during 2022 we leveraged our biweekly sustainability news brief to actively engage our stakeholders in adopting healthier lifestyles and prioritise regular physical activity.	Page 53



Sustainable Purchasing and Supply Chain

GRI STANDARDS	CONTENTS	QUADRANTE'S DIRECT ANSWERS OR REASONS FOR OMISSION (IF APPLICABLE)	SEE
GRI 404: Training and Education 2016	GRI 404-2 Programs for upgrading employee skills and transition assistance programs	Career and Training are two fundamental pillars of action driving the success of QUADRANTE's commitment to an effective and supportive Development Culture. By prioritising career growth and providing comprehensive training opportunities, we empower our employees to reach their full potential and achieve professional excellence. These pillars form the foundation of our organisational culture, fostering a dynamic and supportive environment where continuous learning and development are embraced. QUADRANTE's 5QTalents Model is the framework we developed in 2022 to guide our people's working experience in QUADRANTE, assisting our employee's skills development to be ready for any challenge. It represents a cornerstone to support all Talent Strategy and organisational transformation, leveraging the QUADRANTE working experience from the inside out. Every talent within this model plays a crucial role in helping QUADRANTE attain its goals and enhancing the management and development of our human capital. We are committed to providing our employees with ample career development opportunities that align with their professional aspirations and lead to a sense of fulfilment while unleashing their full potential. Our employees actively participated in a total of 41 distinct training sessions in 2022, covering a diverse range of topics, including new technologies, software skills, languages, sustainability, management, and training in engineering and architecture. In 2022, we proudly launched a dedicated Sustainability Training Program, which involved training focal points in each of our design and support teams (comprising 31 employees) to serve as ambassadors for fostering a sustainability culture throughout our work environment. The program consisted of initial and intermediate training modules, addressing essential sustainability concepts and strategies intricately linked to our Core and Complementary SDGs (a total of 183 training hours were administered).	Pages 54 and 55
	GRI 404-3 Percentage of employees receiving regular performance and career development reviews	Numbers are presented in the table below.	Page 56

252	PERFORMANCE REVIEWS Description Executives		Fen	nale			Ма	le		Total			
PER	FORMANCE REVIEWS	20	2021		2022		021	20)22	2021		20	022
Description		#	%	#	%	#	%	#	%	#	%	#	%
	Executives	0	0.00%	0	0.00%	4	100.00%	4	100.00%	4	100.00%	4	100.00%
	Senior Managers	5	100.00%	8	72.73%	17	100.00%	25	86.21%	22	100.00%	33	82.50%
Senior Managers	Mid-level Managers	8	100.00%	17	100.00%	27	90.00%	37	90.24%	35	92.11%	54	93.10%
	Engineering and Architecture Professionals	33	67.35%	46	75.41%	78	76.47%	92	81.42%	111	73.51%	138	79.31%
	Support Professionals	11	78.57%	13	48.15%	5	83.33%	6	33.33%	16	80.00%	19	42.22%
TOTAL GROUP		57	75.00%	84	72.41%	131	82.39%	164	80.00%	188	80.00%	248	77.26%



Diversity, Equality, and Inclusion

GRI STANDARDS	CONTENTS	QUADRANTE'S DIRECT ANSWERS OR REASONS FOR OMISSION (IF APPLICABLE)	SEE
GRI 405	GRI 405-1		Dagge 32
Diversity and Equal	Diversity of governance bodies and	Numbers are presented in the tables below.	Pages 22 and 51
Opportunity 2016	employees		allu 31

CENDED	Description Executives Senior Managers		Female				Ма	ile		Total			
		2021		20)22	2021		2022		2021		20)22
		#	%	#	%	#	%	#	%	#	%	#	%
	Executives	0	0.00%	0	0.00%	4	1.70%	4	1.25%	4	1.70%	4	1.25%
	Senior Managers	5	2.13%	11	3.43%	17	7.23%	29	9.03%	22	9.36%	40	12.46%
By Employment Category	Mid-level Managers	8	3.40%	17	5.30%	30	12.77%	41	12.77%	38	16.17%	58	18.07%
	Engineering and Architecture Professionals	49	20.85%	61	19.00%	102	43.40%	113	35.20%	151	64.26%	174	54.21%
	Support Professionals	14	5.96%	27	8.41%	6	2.55%	18	5.61%	20	8.51%	45	14.02%
TOTAL GROUP		76	32.34%	116	36.14%	159	67.66%	205	63.86%	235	100.00%	321	100.00%

			TOTAL										
AGE DIV	VERSITY OF EMPLOYEES	≤ 24		25-34		35-44		45-	54	≥ 55		10	TAL
Description		2021	2022	2021	2022	2021	2022	2021	2022	2021	2022	2021	2022
	Executives	0	0	0	0	0	0	4	4	0	0	4	4
	Senior Managers	0	0	1	4	9	15	6	13	6	8	22	40
By Employment Category	Mid-level Managers	0	0	6	16	18	24	11	13	3	5	38	58
	Engineering and Architecture Professionals	4	18	95	95	25	28	25	24	2	9	151	174
TOTAL GROUP	Support Professionals	1	3	6	18	7	9	2	8	4	7	20	45
	#	5	21	108	133	59	76	48	62	15	29	235	321
	%	2.13%	6.54%	45.96%	41.43%	25.11%	23.68%	20.43%	19.31%	6.38%	9.03%	100.00%	100.00%

GENDER DIVERSITY OF EMPLOYEES			Female						Total			
DIVERSITY OF EMPLOYEES	2021		20	22	20	021	2022		2021		2022	
Description			#	%	#	%	#	%	#	%	#	%
Executives	0	0.00%	0	0.00%	4	28.57%	4	28.57%	4	28.57%	4	28.57%
Senior Managers	4	28.57%	4	28.57%	2	14.29%	2	14.29%	6	42.86%	6	42.86%
Mid-level Managers	0	0.00%	0	0.00%	2	14.29%	2	14.29%	2	14.29%	2	14.29%
Engineering and Architecture Professionals	0	0.00%	0	0.00%	0	0.00%	0	0.00%	0	0.00%	0	0.00%
Support Professionals	1	7.14%	1	7.14%	1	7.14%	1	7.14%	2	14.29%	2	14.29%
	5	2.13%	5	2.13%	9	3.83%	9	3.83%	14	100.00%	14	100.00%
	Description Executives Senior Managers Mid-level Managers Engineering and Architecture Professionals	Description # Executives 0 Senior Managers 4 Mid-level Managers 0 Engineering and Architecture Professionals 0	DIVERSITY OF EMPLOYEES Description # % Executives 0 0.00% Senior Managers 4 28.57% Mid-level Managers 0 0.00% Engineering and Architecture Professionals 0 0.00% Support Professionals 1 7.14%	Diversity of EMPLOYEES 2021 2020 Description # % # Executives 0 0.00% 0 Senior Managers 4 28.57% 4 Mid-level Managers 0 0.00% 0 Engineering and Architecture Professionals 0 0.00% 0 Support Professionals 1 7.14% 1	2021 2022	Description						



Diversity, Equality, and Inclusion

GRI STANDARDS	CONTENTS	QUADRANTE'S DIRECT ANSWERS OR REASONS FOR OMISSION (IF APPLICABLE)	SEE
GRI 405	GRI 405-1 (continued)		Degree 22
Diversity and Equal	Diversity of governance bodies and	Numbers are presented in the table below.	Pages 22 and 51
Opportunity 2016	employees		aliu 51

4.05 DW/5			Age										
AGE DIVE	AGE DIVERSITY OF ESG MANAGERS			25-34		35-44		45-54		≥ 55		TOTAL	
	Description	2021	2022	2021	2022	2021	2022	2021	2022	2021	2022	2021	2022
	Executives	0	0	0	0	0	0	4	4	0	0	4	4
	Senior Managers	0	0	1	1	4	4	1	1	0	0	6	6
By Employment Category	Mid-level Managers	0	0	0	0	1	1	1	1	0	0	2	2
	Engineering and Architecture Professionals	0	0	0	0	0	0	0	0	0	0	0	0
	Support Professionals	0	0	2	2	0	0	0	0	0	0	2	2
	#	0	0	3	3	5	5	6	6	0	0	14	14
TOTAL ESG TEAM	%	0.00%	0.00%	21.43%	21.43%	35.71%	35.71%	42.86%	42.86%	0.00%	0.00%	100.00%	100.00%

		Our Corporate and Social Responsibility Principles, along with our Code of Ethics and Conduct, Diversity, and Inclusion Policy, emphasise the protection of inclusion, diversity,	
		and equity as outlined by the UN International Bill of Human Rights, employees' rights as framed by the ILO Declaration on Fundamental Principles and Rights at Work, and	
		adherence to the OECD Guidelines for Multinational Enterprises.	
GRI 406: Non-discrimination 2016	GRI 406-1 Incidents of discrimination and corrective actions taken	Through these policy commitments we promote inclusion, diversity, and equity, establishing our corporate standards against discrimination on the grounds of race, colour, sex, religion, political opinion, national extraction, and social origin, age, disability, migrant status, HIV and AIDS, gender, sexual orientation, genetic predisposition, and lifestyles, among others.	Pages 59 and 60
		In addition, we provide our stakeholders a whistleblowing channel, which they can use to inform us about suspected compliance violations of our Code of Conduct, namely discrimination incidents, via whistleblow@qd-eng.com. All reports are handled and investigated according to QUADRANTE's compliance processes. All information provided, including the identity of the reporter and any ensuing internal investigation, is treated as strictly confidential and handled in accordance with applicable laws. Our policies dictate that we respect the privacy and confidentiality of these sensitive matters, therefore numbers and details are omitted.	



Forced or Compulsory Labour

GRI STANDARDS	CONTENTS	QUADRANTE'S DIRECT ANSWERS OR REASONS FOR OMISSION (IF APPLICABLE)	SEE
		QUADRANTE's countries of significant operations and types of design and consulting services performed do not pose a significant risk for forced and compulsory labour. Even so, we have policies and programs to protect against occurrences, including our Code of Ethics and Conduct, Living Wage Policy, and Slavery and Human Trafficking Statement.	
GRI 409 Forced or Compulsory Labour 2016	GRI 409-1 Operations and suppliers at significant risk for incidents of	QUADRANTE seeks to work with Clients around the world who share our commitment to meet the Modern slavery Act or international affiliate legislation.	Pages 59 and 60
Labour 2016	forced or compulsory labour	Our suppliers, consultants and business partners are required to adhere to the principles in our Slavery and Human Trafficking Statement, as well as QUADRANTE's Code of Ethics and Conduct. We undertake appropriate due diligence in evaluating suppliers, consultants, and business partners before formalising relationships with them. All employees and suppliers are encouraged to speak up if they become aware of any breaches to our policies.	

Local Communities

GRI STANDARDS	CONTENTS	QUADRANTE'S DIRECT ANSWERS OR REASONS FOR OMISSION (IF APPLICABLE)	SEE
GRI 413: Local Communities 2016	GRI 413-1 Operations with local community engagement, impact assessments, and development programs	Through our project design and consultancy work, we are dedicated to improving the wellbeing and quality of life for populations worldwide, while creating and designing sustainable environments that prioritise diversity, inclusivity, and environmental responsibility. We go beyond traditional design practices, adopting a proximity approach to connect with communities, genuinely understanding their needs. We take pride in the fact that our Senior Management includes 96% of individuals hired from local communities, showcasing our positive market presence, nurturing local human capital, and contributing to the economic growth of the regions we operate in, further strengthening our ability to address local needs effectively. We have established a Volunteering Policy to support and encourage our employees' involvement with local, national, or international organisations dedicated to socioeconomic and cultural development. In addition, we engage in other forms of philanthropy through specific community outreach actions.	Pages 59 and 60

Marketing and Labelling

GRI STANDARDS	CONTENTS	QUADRANTE'S DIRECT ANSWERS OR REASONS FOR OMISSION (IF APPLICABLE)	SEE
GRI 417: Marketing and Labelling 2016	GRI 417-1 Requirements for product and service information and labelling	To progress our design approach with a strong focus on sustainability, we are developing an innovative eco-conscious design thinking tool. This powerful tool intends to empower our teams to deliver enhanced sustainability outcomes in our projects, while classifying the positive and negative environmental and socioeconomic impacts of our projects. Our new ecotool is designed to deliver immense value to our stakeholders by integrating the objectives of the United Nations Sustainable Development Goals with internationally recognised best practices from BREEAM®, LEED®, and LIDERA®. We want to ensure a comprehensive and effective approach to sustainability, empowering design teams to address critical facets of sustainable development, including: (1) territorial integration, (2) land use and biodiversity, (3) water and (4) energy cycles, (5) resource consumption, (6) climate action, (7) health and well-being, (8) community building, and (9) mobility.	Pages 29 and 30
		With this new ecotool, we will enhance the ability to assess and determine the overall sustainability performance of our designs.	

OUR OPERATIONAL PERFORMANCE SUBSEQUENT DEVELOPMENTS ATTACHMENTS



